

FINA Swimming World Cup 2019 Doha (QAT) November 7 - 9



DOHA (QAT) 2019

Number of Entries by NAT

As of TUE 5 NOV 2019

NPC	Total Swimmers	Men	Women	Total Entries
ALG - Algeria	2	2		8
AUS - Australia	22	12	10	106
AUT - Austria	11	4	7	40
AZE - Azerbaijan	3	2	1	9
BLR - Belarus	3	3		11
BRA - Brazil	9	4	5	30
BRU - Brunei Darussalam	2	2		7
CHN - China	4		4	11
CLB - Club	69	59	10	184
COK - Cook Islands	1	1		3
CRO - Croatia	1	1		2
CUB - Cuba	1		1	3
CZE - Czech Republic	3	2	1	7
DEN - Denmark	1		1	3
FIN - Finland	1	1		2
GER - Germany	2	2		8
HUN - Hungary	12	6	6	73
IND - India	4	3	1	13
IRI - Islamic Rep. of Iran	3	3		9
JPN - Japan	4	3	1	15
KAZ - Kazakhstan	3	1	2	7
KOR - Republic of Korea	1		1	3
KUW - Kuwait	3	3		8
LBN - Lebanon	10	3	7	39
LTU - Lithuania	3	3		11
MAC -	4	4		10
MAS - Malaysia	3	3		8
NED - Netherlands	3	2	1	10
PAR - Paraguay	3	3		11
PHI - Philippines	5	2	3	18
PLE - Palestine	1	1		4
POL - Poland	12	10	2	45
QAT - Qatar	17	17		61
RSA - South Africa	6	5	1	25
RUS - Russian Federation	3	2	1	20
SGP - Singapore	4	2	2	20
SLO - Slovenia	2		2	7
SUD - Sudan	1	1		2
SUI - Switzerland	3	1	2	17
SWE - Sweden	1		1	4
TKM - Turkmenistan	8	6	2	24
TPE - Chinese Taipei	11	4	7	29
UKR - Ukraine	2	2		4













FINA Swimming World Cup 2019 Doha (QAT) November 7 - 9



Number of Entries by NAT

As of TUE 5 NOV 2019

NPC	Total Swimmers	Men	Women	Total Entries
USA - United States	1	1		9
YEM - Yemen	1	1		2
Total	269	187	82	942















DOHA (QAT) 2019

Mixed **Mixte**

Entry List by NAT

As of TUE 5 NOV 2019

AT	Date of Birth	Height m / ft in	Event	Entry Time
LG - Algeria				
ARDJOUNE Abdellah	21 FEB 2001	-	Men's 50m Backstroke	25.6
			Men's 100m Backstroke	55.02
			Men's 200m Backstroke	2:00.38
SYOUD Jaouad	17 SEP 1999	-	Men's 200m Freestyle	1:55.6
			Men's 100m Butterfly	54.3
			Men's 200m Butterfly	2:03.3
			Men's 200m Individual Medley	2:01.7
			Men's 400m Individual Medley	4:24.2
JS - Australia				
BAILEY Meg	3 OCT 1996	-	Women's 400m Freestyle	
			Women's 200m Backstroke	
			Women's 200m Butterfly	2:13.9
			Women's 400m Individual Medley	4:41.6
BIBBY Luke Nicholas	4 JUL 1995	_	Men's 50m Freestyle	23.9
BIBBT Edite Monoids	1002 1000		Men's 50m Breaststroke	29.4
			Men's 100m Breaststroke	1:06.3
			Men's 200m Breaststroke	1.00.0
				25.1
			Men's 50m Butterfly	55.5
			Men's 100m Butterfly	
			Men's 200m Individual Medley	2:05.1
DOOTH O	0.050.0000		Men's 400m Individual Medley	50.4
BOOTH Shaye	8 DEC 2000	-	Men's 100m Freestyle	52.4
			Men's 50m Backstroke	26.2
			Men's 100m Backstroke	56.1
			Men's 200m Backstroke	2:06.1
CAMPBELL Bronte	14 MAY 1994	1.79 / 5'10"	Women's 50m Freestyle	24.1
			Women's 100m Freestyle	52.8
			Women's 200m Freestyle	
			Women's 50m Backstroke	29.4
CAMPBELL Cate	20 MAY 1992	1.86 / 6'1"	Women's 50m Freestyle	23.8
			Women's 100m Freestyle	52.0
			Women's 50m Butterfly	25.4
CAVE Daniel	9 FEB 1999	-	Men's 50m Breaststroke	27.5
			Men's 100m Breaststroke	1:00.1
			Men's 200m Breaststroke	2:10.1
DAVIS Matthew	6 APR 1996	-	Men's 50m Freestyle	
			Men's 100m Freestyle	
			Men's 200m Freestyle	
GEORGEVITS Matt	9 FEB 1996	-	Men's 50m Freestyle	
			Men's 50m Backstroke	
			Men's 100m Backstroke	
			Men's 200m Backstroke	
			Men's 200m Individual Medley	
			Men's 400m Individual Medley	
GRAHAM Alexander	28 APR 1995	1.95 / 6'5"	Men's 100m Freestyle	48.7
			Men's 200m Freestyle	1:46.1
			Men's 400m Freestyle	
			Men's 50m Backstroke	
			Men's 100m Backstroke	55.9
			Men's 50m Butterfly	30.0
			Men's 100m Butterfly	

















DOHA (QAT) 2019

Mixed **Mixte**

Entry List by NAT

As of TUF 5 NOV 2019

•	Date of Birth	Height m / ft in	Event	Entry Time
HERTZ Joshua	12 MAR 1996	1.87 / 6'2"	Men's 100m Freestyle	50.23
			Men's 200m Freestyle	1:49.63
			Men's 400m Freestyle	3:56.63
			Men's 1500m Freestyle	
HINES Phoebe	31 AUG 1998	-	Women's 100m Freestyle	1:00.88
			Women's 200m Freestyle	2:03.32
			Women's 400m Freestyle	4:11.26
			Women's 800m Freestyle	8:35.49
KUKLA Yolane	29 SEP 1995	-	Women's 50m Freestyle	25.55
			Women's 100m Freestyle	55.39
			Women's 50m Butterfly	26.71
			Women's 100m Butterfly	59.59
LEWIS Clyde	25 SEP 1997	1.91 / 6'3"	Men's 50m Freestyle	23.29
			Men's 100m Freestyle	48.45
			Men's 200m Freestyle	1:44.90
			Men's 100m Butterfly	53.53
MARKS Edward	7 JUN 1996	1.85 / 6'1"	Men's 50m Backstroke	
			Men's 50m Butterfly	24.2
			Men's 100m Butterfly	52.9
			Men's 200m Butterfly	2:02.0
McKEOWN Kaylee	12 JUL 2001	-	Women's 50m Backstroke	27.6
			Women's 100m Backstroke	59.10
			Women's 200m Backstroke	2:06.26
			Women's 50m Butterfly	29.49
			Women's 200m Individual Medley	2:09.94
PACKARD Jake	20 JUN 1994	1.94 / 6'4"	Men's 50m Breaststroke	27.82
			Men's 100m Breaststroke	59.20
			Men's 200m Breaststroke	2:15.08
QUINN Jessie Mary	18 AUG 1993	-	Women's 400m Freestyle	4.07.0
			Women's 100m Backstroke	1:07.2
			Women's 200m Backstroke	2:21.62
			Women's 50m Breaststroke	34.60
			Women's 100m Breaststroke	
			Women's 200m Breaststroke	
SEEDOLIM Emily	5 IUN 1002	1 00 / F!11"	Women's 400m Individual Medley	27.0
SEEBOHM Emily	5 JUN 1992	1.80 / 5'11"	Women's 50m Backstroke	27.99
			Women's 100m Backstroke	58.72
			Women's 200m Backstroke	2:07.12 31.62
			Women's 50m Breaststroke Women's 200m Individual Medley	2:17.3
SHERIDAN Mikkayla	20 JAN 1995		Women's 100m Freestyle	
SHERIDAN WIKKAYIA	20 JAN 1995	-	Women's 200m Freestyle	55.80 1:57.48
			Women's 400m Freestyle	4:11.73
			Women's 800m Freestyle	7.11.73
			Women's 100m Backstroke	1:01.55
			Women's 200m Backstroke	2:10.59
			Women's 100m Butterfly	1:00.00
			Women's 200m Butterfly	2:13.10
			Women's 200m Individual Medley	2.10.10
			Women's 400m Individual Medley	4:46.94
van BREUGEL Cassandra	28 MAR 1994	_	Women's 50m Backstroke	7.70.3

















Mixed

Mixte

Entry List by NAT

As of TUE 5 NOV 2019

NAT	Date of Birth	Height m / ft in	Event	Entry Time
			Women's 50m Breaststroke	
			Women's 100m Breaststroke	
			Women's 200m Breaststroke	
			Women's 200m Individual Medley	
WILLIAMSON Sam	19 DEC 1997	-	Men's 50m Breaststroke	27.89
			Men's 100m Breaststroke	1:00.61
			Men's 200m Breaststroke	2:13.09
WOODWARD Bradley	5 JUL 1998	1.81 / 5'11"	Men's 100m Freestyle	
			Men's 200m Freestyle	1:51.67
			Men's 1500m Freestyle	
			Men's 50m Backstroke	25.59
			Men's 100m Backstroke	54.34
			Men's 200m Backstroke	1:57.66
.UT - Austria				
BAYER Valentin	8 DEC 1999	-	Men's 50m Breaststroke	27.98
			Men's 100m Breaststroke	1:00.83
			Men's 200m Breaststroke	2:11.73
GANGL Nina	4 DEC 2003	-	Women's 50m Freestyle	25.30
			Women's 100m Freestyle	56.54
			Women's 200m Freestyle	2:05.83
GRABOWSKI Lena	10 SEP 2002	-	Women's 50m Backstroke	29.53
			Women's 100m Backstroke	1:01.85
			Women's 200m Backstroke	2:10.06
GSCHWENTNER Xaver	26 AUG 1999	-	Men's 200m Freestyle	1:54.28
			Men's 100m Butterfly	54.63
			Men's 200m Butterfly	1:58.96
GUTTMANN Elena	31 OCT 2001	-	Women's 50m Breaststroke	32.11
			Women's 100m Breaststroke	1:09.61
			Women's 200m Breaststroke	2:30.10
			Women's 200m Individual Medley	2:21.86
HUFNAGL Claudia	20 MAY 1996	1.60 / 5'3"	Women's 200m Freestyle	2:02.94
			Women's 200m Backstroke	
			Women's 100m Butterfly	1:00.58
			Women's 200m Butterfly	2:10.32
KALU ED M. I	45 MANY 0004		Women's 400m Individual Medley	4:47.64
KAHLER Marlene	15 MAY 2001	-	Women's 100m Freestyle	57.21
			Women's 200m Freestyle Women's 400m Freestyle	2:00.56
			•	4:10.49
OPATRIL Lena	7 IUN 1000		Women's 800m Freestyle	8:36.57
OFATRIC Lena	7 JUN 1999	-	Women's 50m Freestyle Women's 100m Freestyle	26.43 56.68
			Women's 200m Freestyle	2:02.74
			Women's 400m Freestyle	4:29.19
PILHATSCH Caroline	1 MAR 1999	1.60 / 5'3"	Women's 50m Backstroke	27.77
. IEI II (1 GG) 1 Galoinio	1 100 (1 1 1 1 2 2 2	1.00 / 00	Women's 100m Backstroke	1:01.07
ROTHBAUER Christopher	29 JAN 1998	1.80 / 5'11"	Men's 50m Breaststroke	27.84
. to This to Lit of motophor	25 0, 11 1550		Men's 100m Breaststroke	1:00.59
			Men's 200m Breaststroke	2:11.82
STABER Patrick	2 JUN 1996	-	Men's 200m Freestyle	2.11.02
3.7.10.1.1.1.1.1.1.1.1.1.1.1.1.1.1.1.1.1.	2 33.1 1330		Men's 400m Freestyle	3:59.39
				0.00.00

















DOHA (QAT) 2019

Mixed Mixte

Entry List by NAT

As of TUE 5 NOV 2019

NAT	Date of Birth	Height m / ft in	Event	Entry Time
			Men's 200m Butterfly	1:58.96
			Men's 200m Individual Medley	2:03.47
			Men's 400m Individual Medley	4:17.12
AZE - Azerbaijan				
SHEIKHALIZADEHKHA.	18 JUL 2004	-	Women's 50m Freestyle	26.68
			Women's 50m Butterfly	28.10
			Women's 100m Butterfly	1:00.9
SHEMBEREV Maksym	25 SEP 1993	-	Men's 1500m Freestyle	
			Men's 200m Butterfly	1:56.2
			Men's 400m Individual Medley	4:13.6
VALIZADE Ramil	16 FEB 2004	1.70 / 5'7"	Men's 100m Butterfly	56.12
			Men's 200m Butterfly	2:02.63
			Men's 400m Individual Medley	
BLR - Belarus	00 1441 4004	4.05.4.044		20.4
MACHEKIN Artsiom	20 JAN 1991	1.85 / 6'1"	Men's 50m Freestyle	22.4
			Men's 100m Freestyle	49.57
TONOULATIN	45 ABB 4007	4 00 / 01011	Men's 50m Butterfly	24.16
TSMYH Mikita	15 APR 1997	1.89 / 6'2"	Men's 50m Backstroke	24.60
			Men's 100m Backstroke Men's 200m Backstroke	53.8
TOURKIN Version	0 DEC 1000	1 00 / 6'0"		2:00.19 22.5
TSURKIN Yauhen	9 DEC 1990	1.82 / 6'0"	Men's 50m Freestyle Men's 50m Backstroke	26.50
			Men's 50m Butterfly	23.5
			Men's 100m Butterfly	51.9
			Men's 200m Butterfly	2:04.84
RA - Brazil			•	
CAVALCANTE de SOU.	2 JUL 1994	-	Women's 50m Freestyle	26.13
			Women's 100m Freestyle	56.9
			Women's 50m Butterfly	28.54
			Women's 100m Butterfly	
CONCEICAO Jhennifer	13 JUN 1997	1.62 / 5'4"	Women's 50m Breaststroke	30.42
			Women's 100m Breaststroke	1:07.64
GONCHE Matheus	5 JAN 1999	1.83 / 6'0"	Men's 200m Freestyle	
			Men's 50m Butterfly	24.2
			Men's 100m Butterfly	53.7
			Men's 200m Butterfly	2:00.59
LIMA Felipe	5 APR 1985	1.90 / 6'3"	Men's 50m Breaststroke	26.33
			Men's 100m Breaststroke	59.50
			Men's 200m Breaststroke	2:15.49
LINHARES PEREIRA Andre	7 DEC 1993	-	Men's 50m Freestyle	
			Men's 100m Freestyle	
MEDELDOO EI	04.848./ 4004	4 00 / 51711	Men's 200m Freestyle	04.5
MEDEIROS Etiene	24 MAY 1991	1.69 / 5'7"	Women's 50m Freestyle	24.53
			Women's 100m Freestyle	54.48
			Women's 50m Backstroke	27.36
			Women's 100m Backstroke	1:00.1
SANTANA Matheus	2 APR 1996	1.89 / 6'2"	Women's 50m Butterfly Men's 50m Freestyle	22.27
ONIN I MINA INIGUIEUS	2 AFR 1990	1.03/02	Men's 100m Freestyle	49.89
			•	23.87
			Men's 50m Butterfly	∠3.07

















Mixed Mixte

Entry List by NAT

As of TUE 5 NOV 2019

NAT	Date of Birth	Height m / ft in	Event	Entry Time
			Men's 100m Butterfly	
SIQUEIRA ALMEIDA N	14 DEC 1996	-	Women's 200m Freestyle Women's 200m Butterfly	
VERSIANI FERREIRA	17 MAR 1993	-	Women's 200m Individual Medley Women's 50m Freestyle Women's 100m Freestyle	
BBU Burd Burden			Weiner a room receive	
BRU - Brunei Darussalam AHMAD Muhammad	23 FEB 1998	1.75 / 5'9"	Men's 50m Breaststroke Men's 100m Breaststroke	30.03 1:06.51
AWA 70 OL 1 II	00 850 4005	4 70 / 51011	Men's 200m Breaststroke	== 00
NIKLES Christian	26 DEC 1997	1.76 / 5'9"	Men's 100m Freestyle Men's 50m Backstroke Men's 100m Backstroke	55.33
			Men's 200m Backstroke	
CHN - People's Republic of China				
LIU Yiwen	16 AUG 2004	-	Women's 50m Backstroke Women's 100m Backstroke Women's 200m Backstroke	
SONG Zixin	14 AUG 2004	-	Women's 200m Breaststroke Women's 200m Individual Medley	
WANG Jiayin	3 JAN 2007	-	Women's 400m Individual Medley Women's 50m Backstroke Women's 100m Backstroke	
ZHAO Yutong	18 FEB 2005	-	Women's 200m Backstroke Women's 400m Freestyle Women's 800m Freestyle	
CLB - Club			Women's 600m reestyle	
ABDELHAMID Ahmed Samer	5 MAY 2004	_	Men's 50m Freestyle	28.50
ABDELRAHIM M.A.A.	2 MAR 2003	-	Men's 50m Butterfly Men's 50m Freestyle	31.80 27.50
ABDELRAHMAN B.A.	6 MAY 2003	-	Men's 50m Butterfly Men's 50m Freestyle	30.00 28.00
ABOUELLATTA Mohamed	23 AUG 2004	_	Men's 50m Breaststroke Men's 50m Freestyle	36.00 27.64
ABOOLLEATIA Worlding	207100 2004		Men's 100m Freestyle Men's 50m Butterfly	1:02.16 31.11
ABOUELLATTA Yassin	30 APR 2007	-	Men's 50m Backstroke Men's 50m Breaststroke	36.21 36.10
AFIFI Ali	27 DEC 2003	-	Men's 50m Butterfly Men's 50m Freestyle Men's 100m Freestyle	31.11 27.50 1:01.50
AL HADHARE Youssef	10 ADD 2005		Men's 50m Backstroke	34.82 26.00
AL HADHARE TOUSSEI	18 APR 2005	-	Men's 50m Freestyle Men's 50m Breaststroke	30.00
AL HALBOUNI Ahmad	28 MAR 2003	-	Men's 50m Backstroke	30.00
AL-QAET Mohammed Homoud	30 OCT 2002	-	Men's 50m Freestyle Men's 50m Breaststroke	27.00 34.00
ANDRES Jehan	27 AUG 2003	-	Men's 50m Freestyle Men's 50m Butterfly	24.65 26.70
ATEF Mostafa	25 OCT 1996	-	Men's 50m Freestyle	25.00

















DOHA (QAT) 2019

Mixed **Mixte**

Entry List by NAT

As of TUE 5 NOV 2019

Т	Date of Birth	Height m / ft in	Event	Entry Time
			Men's 50m Butterfly	26.00
AWAD Abdelrahman	29 OCT 2005	-	Men's 50m Freestyle	28.00
			Men's 100m Freestyle	1:01.14
			Men's 50m Breaststroke	35.60
			Men's 100m Breaststroke	1:19.50
			Men's 200m Individual Medley	2:34.00
BAKR Ali Ahmed	19 JUL 2006	-	Men's 50m Freestyle	26.50
			Men's 100m Freestyle	58.00
			Men's 50m Butterfly	30.00
BANAS Samantha	17 JUL 2005	-	Women's 50m Freestyle	28.00
			Women's 100m Freestyle	1:03.00
			Women's 200m Freestyle	2:20.00
			Women's 50m Butterfly	31.00
			Women's 200m Individual Medley	2:46.00
BARON Jordan	9 MAR 2003	-	Women's 200m Freestyle	2:21.68
			Women's 400m Freestyle	4:56.95
			Women's 100m Breaststroke	1:21.35
			Women's 200m Breaststroke	2:49.73
			Women's 200m Individual Medley	2:40.61
BATISTA Julian	26 SEP 2002	-	Men's 50m Freestyle	28.00
BERENDT Michael	28 MAY 2002	-	Men's 100m Freestyle	1:02.80
			Men's 100m Breaststroke	1:18.50
CONTRERAS Andre	18 OCT 2005	-	Men's 50m Butterfly	31.00
COOREMAN Lars	25 MAR 2004	-	Men's 50m Freestyle	26.81
			Men's 100m Freestyle	58.02
			Men's 50m Backstroke	32.01
			Men's 100m Backstroke	1:10.02
DAHAB Islam	9 MAR 2004	-	Men's 50m Freestyle	27.84
			Men's 100m Freestyle	1:03.22
			Men's 50m Backstroke	34.22
			Men's 100m Backstroke	1:15.96
			Men's 50m Breaststroke	36.10
DANGI Yashraj	31 MAR 2005	-	Men's 50m Butterfly	30.50
			Men's 100m Butterfly	1:08.10
DARWISH Khalid	11 JAN 2002	-	Men's 100m Freestyle	1:03.00
			Men's 50m Butterfly	29.00
EHAB Zyad	15 JUL 2005	-	Men's 50m Freestyle	28.22
EL DEZDVVV	0.445.0005		Men's 50m Butterfly	31.11
EL BEZRY Yousef	6 MAR 2005	-	Men's 50m Freestyle	28.22
E. EE(4.1.1.1.1	40 455 0005		Men's 50m Breaststroke	36.10
EL FEKI Abdelrahman	18 APR 2005	-	Men's 50m Freestyle	28.22
			Men's 100m Freestyle	1:03.22
EL 1141 A E 4140/ 115-1	05 NOV 2004		Men's 50m Backstroke	36.21
EL-HALAFAWY Hisham	25 NOV 2004	-	Men's 100m Freestyle	1:02.00
			Men's 50m Breaststroke Men's 100m Breaststroke	30.72
				1:12.00
ERWEE Jude	24 OCT 2004		Men's 200m Breaststroke Men's 50m Freestyle	2:28.00
	21 OCT 2004	-	•	28.00
ESPARES Reece	20 DEC 2002	-	Men's 50m Backstroke	33.84
			Men's 100m Backstroke	1:14.01

















DOHA (QAT) 2019

Mixed **Mixte**

Entry List by NAT

As of TUE 5 NOV 2019

г	Date of Birth	Height m / ft in	Event	Entry Time
				4.00.40
			Men's 100m Freestyle	1:03.49
			Men's 50m Breaststroke	35.27
0.1111 F. B.W.V.	45.050.0004		Men's 100m Breaststroke	1:20.21
GAMALELDIN Yousef	15 DEC 2004	-	Men's 50m Freestyle	27.23
			Men's 100m Freestyle	1:01.23
CHANGA ALLI	00 MAN 0000		Men's 50m Breaststroke	35.32
GHANEM Abdelrhman	20 MAY 2006	-	Men's 50m Freestyle	28.00
			Men's 50m Breaststroke	35.00
OII FORD M : :	0.055.0000		Men's 100m Breaststroke	1:20.00
GILFORD Maisie	9 SEP 2003	-	Women's 50m Freestyle	26.75
			Women's 100m Freestyle	1:00.45
			Women's 50m Backstroke	33.20
OIDADD I	00 1111 0005		Women's 50m Butterfly	30.61
GIRARD Kiara	30 JUL 2005	-	Women's 200m Freestyle	2:23.56
			Women's 400m Freestyle	4:55.53
			Women's 100m Butterfly	1:13.56
CIDADD M (II	40 4110 0000		Women's 400m Individual Medley	5:49.90
GIRARD Matthyas	12 AUG 2003	-	Men's 100m Breaststroke	1:15.12
			Men's 100m Butterfly	1:05.64
			Men's 200m Butterfly	2:26.43
HAMPEL D	05 1411 0000		Men's 400m Individual Medley	5:18.36
HAMPEL Pia	25 JAN 2002	-	Women's 100m Breaststroke	1:19.42
			Women's 200m Breaststroke	2:52.22
	40.055.000		Women's 400m Individual Medley	5:26.18
HAMPEL Tobias	13 SEP 2003	-	Men's 100m Freestyle	59.62
			Men's 200m Freestyle	2:11.51
			Men's 50m Butterfly	30.37
11000 AM 51 BIN 11	04.440.0005		Men's 200m Individual Medley	2:30.09
HOSSAM ELDIN Hamza	24 AUG 2005	-	Men's 50m Butterfly	31.11
HUSSEIN Amro Ahmed	21 JUN 2005	-	Men's 50m Freestyle	28.00
			Men's 50m Butterfly	31.00
HUSSEIN Yousef Mohamed	24 AUG 2005	-	Men's 50m Breaststroke	37.00
JONES Isabella Gracey	19 MAY 2005	-	Women's 50m Freestyle	27.54
			Women's 100m Freestyle	1:00.30
			Women's 200m Freestyle	2:09.50
			Women's 400m Freestyle	4:28.60
			Women's 50m Butterfly	32.60
KHADDAJ Caren	27 AUG 2005	-	Women's 50m Backstroke	37.00
KHALFAN Ahmed	24 NOV 2003	-	Men's 50m Freestyle	27.53
			Men's 50m Butterfly	30.36
KHALIL Abdulrahman	17 SEP 2004	-	Men's 100m Freestyle	1:01.80
			Men's 50m Backstroke	35.04
			Men's 100m Backstroke	1:09.50
			Men's 200m Backstroke	2:30.10
KIS Daniel	16 JUL 2002	-	Men's 50m Freestyle	28.00
			Men's 100m Freestyle	1:02.20
LALA Abdelkamil	22 JUL 1996	-	Men's 400m Individual Medley	5:30.00
LITTLEJOHN Juliusa	7 FEB 2005	-	Women's 50m Freestyle	30.00
			Women's 50m Backstroke	36.00
			Women's 100m Backstroke	1:19.00
			Women's 50m Breaststroke	36.00

















DOHA (QAT) 2019

Mixed Mixte

Entry List by NAT

As of TUE 5 NOV 2019

•	Date of Birth	Height m / ft in	Event	Entry Time
MARCZEWSKI Jan	8 SEP 2004	_	Men's 50m Freestyle	28.00
			Men's 50m Breaststroke	35.00
			Men's 100m Breaststroke	1:21.00
MARVAROV Mirjavohir	14 JUN 2002	_	Men's 50m Freestyle	25.40
			Men's 100m Freestyle	56.50
			Men's 50m Breaststroke	30.90
			Men's 100m Breaststroke	1:08.80
			Men's 200m Breaststroke	2:34.00
			Men's 200m Individual Medley	2:18.05
MOUSTAFA Omar	19 MAR 2007	_	Men's 50m Freestyle	28.22
			Men's 50m Backstroke	36.21
			Men's 50m Butterfly	31.11
NAHALI Youssef	5 MAR 2005	_	Men's 50m Freestyle	28.00
			Men's 100m Freestyle	1:02.00
			Men's 50m Backstroke	34.00
NATALI Emanuele	28 JUN 2003	_	Men's 100m Freestyle	57.01
			Men's 50m Backstroke	29.72
			Men's 100m Backstroke	1:06.80
PANACKAL Rohit	4 MAY 2002	_	Men's 50m Freestyle	24.8
			Men's 50m Backstroke	27.5
			Men's 50m Butterfly	26.9
RAWI Abdullah	10 APR 2002	_	Men's 50m Backstroke	32.2
			Men's 50m Breaststroke	35.3
RAWI Mohamed	30 JUL 2006	-	Men's 50m Freestyle	28.2
			Men's 50m Backstroke	36.2
			Men's 50m Butterfly	31.1
SAKR Youssef	11 MAY 2004	_	Men's 50m Freestyle	28.1
			Men's 100m Freestyle	59.1
SALEH Moaaz	1 SEP 2005	_	Men's 50m Freestyle	27.7
SAMEH Taher	26 OCT 2004	-	Men's 50m Freestyle	26.0
SHAHOV Shamil	3 MAY 2004	-	Men's 400m Freestyle	4:34.2
			Men's 50m Breaststroke	33.4
			Men's 100m Breaststroke	1:11.5
			Men's 200m Individual Medley	2:26.3
SHAKER Yahia	16 APR 2003	-	Men's 50m Freestyle	26.0
SHOOMAN Ali	24 AUG 2004	-	Men's 50m Freestyle	26.0
SMITH John	25 OCT 1996	-	Men's 50m Freestyle	23.5
			Men's 100m Freestyle	59.2
STERLING Evan	10 DEC 2004	-	Men's 50m Freestyle	25.5
			Men's 100m Freestyle	57.5
			Men's 200m Freestyle	2:04.0
			Men's 400m Freestyle	4:25.0
			Men's 50m Backstroke	30.0
			Men's 100m Backstroke	1:05.0
			Men's 50m Butterfly	28.0
THOMPSON Adam	12 SEP 2005	-	Men's 50m Freestyle	28.3
			Men's 50m Backstroke	35.4
UNGER Daniel	10 OCT 2001	-	Men's 50m Freestyle	26.6
			Men's 50m Breaststroke	31.5
			Men's 50m Butterfly	28.0
WONG Bernie	18 APR 2004		Men's 50m Freestyle	27.4



















Mixed Mixte

Entry List by NAT

As of TUE 5 NOV 2019

NAT		Date of Birth	Height m / ft in	Event	Entry Time
				Men's 50m Breaststroke	33.50
				Men's 100m Breaststroke	1:12.30
	WONG Bernie	18 APR 2004	-	Men's 50m Breaststroke	34.00
				Men's 100m Breaststroke	1:20.10
	YOUNIS Loujen	7 JUN 2004	-	Women's 50m Freestyle	30.00
	ZAKI Moustafa	27 OCT 2003	-	Men's 50m Freestyle	27.00
				Men's 50m Butterfly	29.00
	ZAMBRANO Mariel	29 JUN 2005	-	Women's 50m Backstroke	37.30
OK - C	Cook Islands				
	ROBERTS Wesley Tikiariki	24 JUN 1997	1.88 / 6'2"	Men's 100m Freestyle	51.21
				Men's 200m Freestyle	1:49.56
				Men's 400m Freestyle	3:54.08
CRO - C					
	OBROVAC Nikola	18 JUN 1998	1.85 / 6'1"	Men's 50m Breaststroke	27.27
				Men's 100m Breaststroke	1:01.18
CUB - C					
	GAMEZ MATOS Elisbet	17 JAN 1997	1.62 / 5'4"	Women's 200m Freestyle	2:00.25
				Women's 400m Freestyle	4:14.70
				Women's 800m Freestyle	
	zech Republic				
	KOLAROVA Anna	17 APR 1997	1.69 / 5'7"	Women's 50m Freestyle	25.67
				Women's 100m Freestyle	55.64
		40 1441 0000		Women's 50m Butterfly	27.42
	LUNAK Sebastian	12 JAN 2002	-	Men's 100m Butterfly	53.52
	MICICA	45 1441 4005	4.04./.010#	Men's 200m Butterfly	1:58.20
	MICKA Jan	15 JAN 1995	1.84 / 6'0"	Men's 400m Freestyle Men's 1500m Freestyle	3:48.46 14:48.52
DEN D	enmark			,	
	OTTESEN Jeanette	30 DEC 1987	1.78 / 5'10"	Women's 50m Freestyle	24.97
				Women's 50m Butterfly	25.76
				Women's 100m Butterfly	58.34
FIN - Fii	nland				
	POYTAKIVI Riku	1 MAY 1993	-	Men's 50m Butterfly	23.66
				Men's 100m Butterfly	53.26
GER - G	Germany				
	HEINTZ Philip	21 FEB 1991	1.92 / 6'4"	Men's 200m Freestyle	
				Men's 100m Butterfly	52.41
				Men's 200m Butterfly	
				Men's 200m Individual Medley	1:56.86
				Men's 400m Individual Medley	4:14.27
	SCHWINGENSCHLOGL Fabian	15 AUG 1991	1.90 / 6'3"	Men's 50m Breaststroke	27.16
				Men's 100m Breaststroke Men's 50m Butterfly	1:00.11 24.11
					24.11
	lungary BEKESI Eszter	19 JAN 2002	_	Women's 50m Breaststroke	32.17
	DETREOT ESERSI	19 0/11 2002	-	TTOTAL OUT DIOGOGGIONE	52.17
				Women's 100m Breaststroke	1:08.34

















DOHA (QAT) 2019

Mixed Mixte

Entry List by NAT

As of TUE 5 NOV 2019

.	Date of Birth	Height m / ft in	Event	Entry Time
			Women's 200m Individual Medley	2:22.11
FOLDHAZI David	6 JAN 1995	1.87 / 6'2"	Men's 50m Freestyle	23.88
			Men's 100m Freestyle	52.13
			Men's 200m Freestyle	1:57.89
			Men's 400m Freestyle	
			Men's 50m Backstroke	26.89
			Men's 100m Backstroke	57.39
			Men's 200m Backstroke	2:06.82
GYURTA Gergely	12 SEP 1991	1.74 / 5'9"	Men's 400m Freestyle	3:56.36
			Men's 1500m Freestyle	15:04.39
			Men's 400m Individual Medley	4:14.79
HOLLO Balazs	10 FEB 1999	1.83 / 6'0"	Men's 200m Freestyle	1:49.55
			Men's 400m Freestyle	3:51.03
			Men's 200m Individual Medley	2:02.17
			Men's 400m Individual Medley	4:15.69
HOSSZU Katinka	3 MAY 1989	1.72 / 5'8"	Women's 50m Freestyle	25.28
			Women's 200m Freestyle	1:57.18
			Women's 400m Freestyle	4:05.16
			Women's 50m Backstroke	28.37
			Women's 100m Backstroke	59.48
			Women's 200m Backstroke	2:06.94
			Women's 100m Breaststroke	1:09.33
			Women's 200m Breaststroke	2:31.64
			Women's 100m Butterfly	57.80
			Women's 200m Butterfly	2:06.62
			Women's 200m Individual Medley	2:07.02
			Women's 400m Individual Medley	4:30.39
JAKABOS Zsuzsanna	3 APR 1989	1.82 / 6'0"	Women's 50m Freestyle	25.92
			Women's 200m Freestyle	1:58.40
			Women's 400m Freestyle	4:14.70
			Women's 800m Freestyle	8:50.81
			Women's 200m Backstroke	2:14.12
			Women's 100m Butterfly	58.39
			Women's 200m Butterfly	2:07.48
			Women's 200m Individual Medley	2:12.75
			Women's 400m Individual Medley	4:38.48
KURDI Zsofia Petra	12 APR 2001	-	Women's 50m Freestyle	25.86
			Women's 100m Freestyle	55.64
			Women's 50m Breaststroke	31.92
			Women's 100m Breaststroke	1:10.51
LOBANOVSKIJ Maxim	18 JAN 1996	2.04 / 6'8"	Men's 50m Freestyle	21.79
			Men's 100m Freestyle	49.81
			Men's 50m Butterfly	24.40
SZABO Szebasztian	11 MAR 1996	-	Men's 50m Freestyle	22.37
			Men's 100m Freestyle	48.45
			Men's 50m Backstroke	
			Men's 50m Butterfly	22.90
			Men's 100m Butterfly	51.28
SZILAGYI Liliana	19 NOV 1996	1.72 / 5'8"	Women's 50m Freestyle	28.60
			Women's 100m Freestyle	59.04
			Women's 200m Freestyle	2:05.70



















DOHA (QAT) 2019

Mixed Mixte

Entry List by NAT

As of TUE 5 NOV 2019

NAT	Date of Birth	Height m / ft in	Event	Entry Time
			Women's 400m Freestyle	4:34.49
			Women's 800m Freestyle	9:42.30
			Women's 50m Butterfly	27.09
			Women's 100m Butterfly	58.53
			Women's 200m Butterfly	2:07.67
VERRASZTO David	22 AUG 1988	1.81 / 5'11"	Men's 200m Freestyle	1:53.12
			Men's 400m Freestyle	3:55.60
			Men's 200m Backstroke	2:02.87
			Men's 200m Breaststroke	2:14.4
			Men's 200m Butterfly	1:58.70
			Men's 200m Individual Medley	2:00.24
			Men's 400m Individual Medley	4:10.65
VERRASZTO Evelin	17 JUL 1989	1.74 / 5'9"	Women's 50m Freestyle	26.25
			Women's 100m Freestyle	55.76
			Women's 200m Freestyle	2:00.26
			Women's 50m Butterfly	27.29
			Women's 100m Butterfly	59.64
			Women's 200m Butterfly	2:12.83
			Women's 200m Individual Medley	2:15.04
IND - India				
ARORA Ansh	29 NOV 1998	-	Men's 50m Breaststroke	29.38
			Men's 100m Breaststroke	1:05.12
BHATT Rujuta Deepan	9 MAR 1996	-	Women's 50m Freestyle	27.68
			Women's 100m Freestyle	1:01.75
			Women's 50m Butterfly	
KHADE Virdhawal	29 AUG 1991	1.90 / 6'3"	Men's 50m Freestyle	22.43
			Men's 100m Freestyle	50.68
			Men's 200m Freestyle	
			Men's 50m Backstroke	
			Men's 50m Butterfly	24.09
PRABHU Viraj Ashish	16 MAY 1998	-	Men's 50m Freestyle	23.39
			Men's 100m Freestyle	52.11
			Men's 50m Butterfly	25.67
IRI - Islamic Republic of Iran			,	
ANSARI Mehdi	29 OCT 1994	_	Men's 50m Butterfly	24.77
			Men's 100m Butterfly	54.88
GHAREHHASSANLOO Benyamin	23 JUN 1999	_	Men's 50m Freestyle	23.11
OF THE IT TO OF THE OOD BOTTY CITIEST	20 0014 1000		Men's 100m Freestyle	51.37
YAVARI FOROUSHANI	4 MAY 2000	_	Men's 50m Freestyle	24.48
TAVARTI ORGODILARI	4 WAT 2000		Men's 100m Freestyle	51.41
			Men's 200m Freestyle	1:51.93
			Men's 50m Butterfly	25.52
			Men's 100m Butterfly	54.85
JPN - Japan			- ····-,	31.00
KOSEKI Yasuhiro	14 MAR 1992	1.88 / 6'2"	Men's 50m Breaststroke	27.0
			Men's 100m Breaststroke	58.86
			Men's 200m Breaststroke	2:07.8
MATSUI Kosuke	28 MAR 1994	-	Men's 50m Freestyle	22.07
	20		Men's 100m Freestyle	49.40
			Men's 50m Butterfly	23.93
				20.00

















Mixed Mixte

Entry List by NAT

As of TUE 5 NOV 2019

NAT		Date of Birth	Height m / ft in	Event	Entry Time
	MORIYAMA Yukimi	9 AUG 1996	_	Women's 200m Freestyle	2:05.32
				Women's 400m Freestyle	4:12.83
				Women's 800m Freestyle	8:32.40
	SUNAMA Keita	8 MAY 1995	1.80 / 5'11"	Men's 50m Backstroke	26.11
				Men's 100m Backstroke	54.91
				Men's 200m Backstroke	1:55.54
				Men's 50m Butterfly	25.08
				Men's 100m Butterfly	53.01
				Men's 200m Individual Medley	1:58.70
KAZ -	Kazakhstan				
	NAZAROVA Diana	2 JUN 2000	-	Women's 100m Freestyle	58.69
				Women's 50m Backstroke	29.51
				Women's 100m Backstroke	1:03.38
	REZVANTSEVA Anastassiya	12 APR 2002	-	Women's 100m Backstroke	1:04.10
				Women's 200m Backstroke	2:17.11
	VARAKIN Alexandr	17 FEB 1996	1.82 / 6'0"	Men's 50m Freestyle	22.31
				Men's 50m Butterfly	24.37
KOR -	Republic of Korea				
	KIM Seoyeong	17 MAR 1994	1.63 / 5'4"	Women's 200m Butterfly	
				Women's 200m Individual Medley	2:08.34
				Women's 400m Individual Medley	4:37.43
KUW -	Kuwait				
	ABDULRAZZAQ Waleed	27 MAR 1998	1.91 / 6'3"	Men's 50m Freestyle	23.54
				Men's 100m Freestyle	50.63
				Men's 50m Butterfly	24.58
	F A S ALDAWAIHI A.	17 JAN 2000	-	Men's 50m Freestyle	
				Men's 100m Freestyle	
				Men's 50m Butterfly	
	QALI Abbas	11 OCT 1992	1.77 / 5'10"	Men's 50m Butterfly	24.86
				Men's 100m Butterfly	54.67
LBN -	Lebanon				
	ABOU NAFEH Faye	2 MAR 2003	-	Women's 50m Butterfly	
				Women's 100m Butterfly	
				Women's 200m Butterfly	
	AOUN Rafqa	30 JUN 2003	-	Women's 200m Freestyle	
				Women's 400m Freestyle	
				Women's 800m Freestyle	
	ASSI Sasha	11 MAR 2000	-	Men's 50m Freestyle	
				Men's 100m Freestyle	
				Men's 200m Freestyle	
				Men's 50m Breaststroke	
	IAP IOUP Christina	4 MAD 0000		Men's 100m Breaststroke	
	JARJOUR Christina	4 MAR 2003	-	Women's 50m Freestyle	
				Women's 50m Breaststroke Women's 100m Breaststroke	
				Women's 50m Butterfly	
				Women's 100m Butterfly Women's 200m Individual Medley	
	KHOURY Marie	4 MAY 2001	1.60 / 5'3"	Women's 50m Freestyle	27.85
	IN IOUN I WAITE	4 IVIA 1 200 I	1.00/03	MACHIGITS SOULL LICESTAIG	21.00

















Mixed Mixte

Entry List by NAT

As of TUE 5 NOV 2019

NAT	Date of Birth	Height m / ft in	Event	Entry Time
			Women's 50m Backstroke	30.39
			Women's 100m Backstroke	1:10.21
MAALOUF Rea	22 MAR 2002	-	Women's 50m Freestyle	
			Women's 100m Freestyle	
			Women's 50m Butterfly	
NADER Alexa	1 NOV 2001	-	Women's 50m Breaststroke	
			Women's 100m Breaststroke	
OJEIL Peter	10 JAN 2003	-	Men's 100m Freestyle	
			Men's 50m Breaststroke	33.75
			Men's 100m Breaststroke	1:13.62
			Men's 50m Butterfly	28.49
			Men's 200m Individual Medley	2:22.91
SOBH Rayan	22 JUN 2001	-	Men's 50m Freestyle	
			Men's 50m Butterfly	
			Men's 100m Butterfly	
TABBARA Marya	8 JUL 2002	-	Women's 100m Freestyle	
			Women's 200m Freestyle	
			Women's 400m Freestyle	
			Women's 800m Freestyle	
LTU - Lithuania				
MARGEVICIUS Deividas	26 APR 1995	-	Men's 50m Butterfly	23.99
			Men's 100m Butterfly	52.55
			Men's 200m Butterfly	2:00.89
RAPSYS Danas	21 MAY 1995	1.91 / 6'3"	Men's 200m Freestyle	1:44.38
			Men's 400m Freestyle	3:43.36
			Men's 1500m Freestyle	
			Men's 200m Individual Medley	1:59.14
SIDLAUSKAS Andrius	6 APR 1997	1.86 / 6'1"	Men's 50m Breaststroke	27.77
			Men's 100m Breaststroke	59.62
			Men's 200m Breaststroke	2:09.71
			Men's 200m Individual Medley	2:01.95
MAC - Macau				
CHAO Man Hou	21 FEB 1996	1.73 / 5'8"	Men's 50m Breaststroke	27.91
CHAO Man Hou	211 LB 1990	1.73736	Men's 100m Breaststroke	1:02.14
LAO Chon Pong	26 OCT 1995	1.80 / 5'11"	Men's 50m Breaststroke	30.84
Lite offerir ong	20 001 1000	1.00 / 0 11	Men's 100m Breaststroke	1:06.02
LI Xubin	15 JAN 2004	1.75 / 5'9"	Men's 50m Freestyle	1.00.02
LI Aubili	10 0/11 2004	1.75755	Men's 100m Freestyle	
			Men's 50m Butterfly	
			Men's 100m Butterfly	
LIN Sizhuang	29 MAR 1999	1.76 / 5'9"	Men's 100m Butterfly	58.31
	25 112 11 1 1000	0 , 0 0	Men's 200m Butterfly	2:11.16
			,	
MAS - Malaysia				_
CHAN Jie	24 DEC 1995	-	Men's 100m Freestyle	51.65
			Men's 50m Butterfly	24.50
			Men's 100m Butterfly	53.56
LIM Keith Kit Sern	30 NOV 1997	-	Men's 50m Freestyle	23.28
			Men's 100m Freestyle	50.68
			Men's 200m Freestyle	1:53.67
TIAA Faang der	25 APR 1997	-	Men's 200m Butterfly	2:00.77

















DOHA (QAT) 2019

Mixed Mixte

Entry List by NAT

As of TUE 5 NOV 2019

NAT	Date of Birth	Height m / ft in	Event	Entry Time
			Men's 400m Individual Medley	4:33.01
NED - Netherlands				
KAMMINGA Arno	22 OCT 1995	-	Men's 50m Breaststroke	27.36
			Men's 100m Breaststroke	59.39
			Men's 200m Breaststroke	2:08.48
PUTS Jesse	1 AUG 1994	1.88 / 6'2"	Men's 50m Freestyle	21.91
			Men's 100m Freestyle	49.05
			Men's 50m Backstroke	25.45
TOLICOAINT Kin-	00 MAY 4004	4 74 / 51011	Men's 50m Butterfly	23.62
TOUSSAINT Kira	22 MAY 1994	1.74 / 5'9"	Women's 100m Freestyle	55.12
			Women's 50m Backstroke Women's 100m Backstroke	27.63 59.80
DAD David			Trainer a room Busicus.co	55.55
PAR - Paraguay HOCKIN Benjamin	27 SEP 1986	1.95 / 6'5"	Men's 50m Freestyle	23.02
HOOKIN Benjamin	27 321 1900	1.95705	Men's 100m Freestyle	49.33
			Men's 50m Butterfly	23.90
			Men's 100m Butterfly	53.43
HOCKIN BRUSQUETTI	4 NOV 1989	1.83 / 6'0"	Men's 50m Freestyle	24.11
	11101 1000		Men's 50m Backstroke	25.46
			Men's 100m Backstroke	55.53
			Men's 200m Backstroke	2:06.22
MATEOS Matheo	10 NOV 2000	1.78 / 5'10"	Men's 400m Freestyle	4:00.39
			Men's 200m Individual Medley	2:07.84
			Men's 400m Individual Medley	4:36.57
PHI - Philippines				
ALKHALDI Jasmine	20 JUN 1993	1.75 / 5'9"	Women's 50m Freestyle	25.64
			Women's 100m Freestyle	56.29
			Women's 50m Backstroke	30.24
			Women's 100m Backstroke	1:04.86
			Women's 50m Butterfly	27.43
			Women's 100m Butterfly	1:01.62
BARRETO Miguel	13 SEP 2003	-	Men's 200m Freestyle	1:54.47
			Men's 400m Freestyle	4:06.53
			Men's 1500m Freestyle	17:03.55
DELA ODUZEA O	4.555.0000		Men's 200m Butterfly	2:09.49
DELA CRUZ T.A.C.	1 FEB 2003	-	Women's 50m Breaststroke	
			Women's 100m Breaststroke	
DODGEDO I Cd	2 ADD 4000		Women's 200m Breaststroke	
RODGERS Joy Serdan	3 APR 1996	-	Women's 50m Breaststroke	
TIPOL Pion Moroe Adiona	3 FEB 2001	_	Women's 100m Breaststroke Men's 50m Breaststroke	29.54
TIROL Rian Marco Adiong	3 FEB 2001	-	Men's 100m Breaststroke	1:05.88
			Men's 200m Breaststroke	2:24.98
PLE - Palestine				
AL BAWWAB Yazan	30 OCT 1999	_	Men's 50m Freestyle	
. LE DITTITIO I GEGII	00 001 1999		Men's 100m Freestyle	
			Men's 50m Backstroke	
			Men's 50m Butterfly	

















Mixed Mixte

Entry List by NAT

As of TUE 5 NOV 2019

AT	Date of Birth	Height m / ft in	Event	Entry Tim
BUJAK Dominik	27 APR 1999	_	Men's 200m Backstroke	2:06.1
BOOT IN BOTTIME	277417 1000		Men's 200m Individual Medley	2:02.8
			Men's 400m Individual Medley	4:19.4
CHUDY Michal	21 JUN 1997	1.88 / 6'2"	Men's 50m Backstroke	26.4
CHOD I WIGHT	21 0014 1337	1.00 / 02	Men's 50m Butterfly	23.8
			Men's 100m Butterfly	52.5
HALLMANN Weronika	20 JUL 2000	_	Women's 50m Breaststroke	31.4
	20 002 2000		Women's 100m Breaststroke	1:08.7
			Women's 200m Breaststroke	2:29.5
HERASIMOWICZ Zuzanna	7 JUL 2002	_	Women's 50m Backstroke	28.9
TIETO (CIMOVITOE Edealina	7 002 2002		Women's 100m Backstroke	1:01.5
			Women's 200m Backstroke	2:11.3
MAJERSKI Jakub	18 AUG 2000	_	Men's 200m Freestyle	1:54.3
W to El to til datab	107100 2000		Men's 50m Butterfly	24.2
			Men's 100m Butterfly	52.
			Men's 200m Butterfly	2:00.7
POPRAWA Michal	2 NOV 1994	1.88 / 6'2"	Men's 50m Freestyle	2.00.1
1 of two two two cases	21101 1001	1.00702	Men's 50m Butterfly	24.3
			Men's 100m Butterfly	52.3
			Men's 200m Butterfly	1:56.
ROGUSKI Bart Omiej	13 MAY 1993	_	Men's 50m Breaststroke	28.
No cook Bart officj	10 10/7 1000		Men's 100m Breaststroke	1:02.
			Men's 200m Breaststroke	2:11.
SKIERKA Jakub	4 OCT 1998	1.85 / 6'1"	Men's 100m Freestyle	2.11.
ONE NA Jakub	4 001 1990	1.03 / 0 1	Men's 200m Freestyle	
			Men's 50m Backstroke	26.8
			Men's 100m Backstroke	55.
			Men's 200m Backstroke	1:57.
STOKOWSKI Kacper	6 JAN 1999	1.89 / 6'2"	Men's 100m Freestyle	50.
OTOROWORI Racpei	0 0AN 1999	1.09 / 02	Men's 200m Freestyle	1:48.
			Men's 50m Backstroke	25.
			Men's 100m Backstroke	55.
SZWEDZKI Dawid	18 APR 1994	_	Men's 200m Backstroke	2:03.
SZWEDZIN Dawid	10 AI IX 1994	_	Men's 200m Individual Medley	2:02.
			Men's 400m Individual Medley	4:16.
WOJDAK Wojciech	13 MAR 1996	1.92 / 6'4"	Men's 50m Freestyle	4.10. 26.
WOODAR Wojdedii	13 WAR 1990	1.92 / 0 4	Men's 100m Freestyle	54.
			Men's 200m Freestyle	1:50.
			Men's 400m Freestyle	3:47.
			Men's 1500m Freestyle	14:59.
ZABOROWSKI Filip	25 JUL 1994	1.85 / 6'1"	Men's 200m Freestyle	1:49.
ZABOROWORTIIIP	23 301 1994	1.03 / 0 1	Men's 400m Freestyle	3:49.
			Men's 1500m Freestyle	15:27.
			Weirs room receive	10.27
AT - Qatar				
ABOUELELA O.A.A.H.	19 JAN 2005	-	Men's 100m Breaststroke	
			Men's 200m Individual Medley	2:24.
			Men's 400m Individual Medley	5:16.
ABOUELELA Youssef	19 JAN 2005	-	Men's 100m Freestyle	
			Men's 50m Backstroke	
			Men's 100m Backstroke	
			Men's 200m Backstroke	

















DOHA (QAT) 2019

Mixed Mixte

Entry List by NAT

As of TUE 5 NOV 2019

	Date of Birth	Height m / ft in	Event	Entry Time
ALKHALDI Abdulla	10 NOV 2006	-	Men's 50m Backstroke	35.9
			Men's 100m Breaststroke	1:25.1
			Men's 200m Breaststroke	
			Men's 200m Butterfly	
AL-KHANJI M.A.H.R.	15 JUL 2005	-	Men's 50m Freestyle	32.5
			Men's 100m Freestyle	1:06.6
			Men's 50m Butterfly	33.8
			Men's 100m Butterfly	1:14.9
AL-KHULAIFI Yacob	28 MAY 2001	-	Men's 50m Freestyle	24.8
			Men's 400m Freestyle	
AL-KHULAIFI Yousef	25 JAN 2005	1.55 / 5'1"	Men's 50m Backstroke	
			Men's 50m Breaststroke	33.3
AL-NUAIMI A.A.A.A.	26 MAR 2006	-	Men's 50m Freestyle	30.6
			Men's 100m Freestyle	1:06.5
			Men's 200m Freestyle	2:26.5
			Men's 400m Freestyle	
			Men's 50m Backstroke	
AL-OBAIDLY Abdulaziz	28 SEP 2001	-	Men's 50m Freestyle	
			Men's 100m Breaststroke	1:06.
			Men's 200m Breaststroke	2:25.
			Men's 200m Individual Medley	2:11.8
DALOUL Walid	14 JAN 1998	-	Men's 200m Freestyle	
			Men's 50m Breaststroke	29.4
			Men's 100m Breaststroke	1:07.0
FLUANANDA T	40.050.000		Men's 200m Breaststroke	
ELHAMAYDA Tameea	12 SEP 2006	-	Men's 1500m Freestyle	20.4
			Men's 50m Backstroke	29.5
			Men's 100m Backstroke	4.04
			Men's 100m Butterfly	1:01.3
LIACCAAN Noore Verenti E	24 1111 4000	4 70 / 5140!!	Men's 200m Butterfly	2:18.
HASSAAN Naser Yaser H E	31 JUL 1999	1.78 / 5'10"	Men's 50m Breaststroke	31.4
LILICOAINIMEMI	1 MAY 2004	1 GE / E'E"	Men's 100m Breaststroke	2.00
HUSSAIN M.F.M.I.	1 MAY 2004	1.65 / 5'5"	Men's 200m Freestyle	2:08.
			Men's 400m Freestyle	4:36.0 2:21.8
KHEDDACHE Nour Eddine	17 AUG 2004		Men's 200m Butterfly Men's 50m Freestyle	2:21.0
KI IEDDACI IE Noui Edulile	17 AUG 2004	-	Men's 100m Freestyle	29.
			Men's 50m Backstroke	34.
			Men's 50m Butterfly	32.
MAHMOUD Mohamed	16 NOV 2003	1.50 / 4'11"	Men's 200m Freestyle	02.
WAI IWOOD Worldned	10 100 2003	1.50 / 4 11	Men's 100m Butterfly	1:02.4
			Men's 200m Individual Medley	2:19.
			Men's 400m Individual Medley	5:04.0
MOHAMED Abdelrahman	15 SEP 2001	_	Men's 1500m Freestyle	17:29.0
	10 OL1 2001		Men's 1000m Preaststroke	1:11.7
			Men's 200m Breaststroke	2:31.2
SALAH Kareem Salama A	25 APR 2005	_	Men's 400m Freestyle	4:25.7
	20711112000		Men's 1500m Freestyle	17:31.3
			Men's 200m Breaststroke	11.01.0
SAMARA Ahmad	17 NOV 2002	_	Men's 50m Freestyle	27.0
	2002		Men's 100m Freestyle	1:00.7

















Mixed Mixte

Entry List by NAT

As of TUE 5 NOV 2019

NAT	Date of Birth	Height m / ft in	Event	Entry Time
			Men's 200m Freestyle	2:11.12
			Men's 400m Freestyle Men's 200m Individual Medley	
RSA - South Africa				
CHELIUS Emma	2 AUG 1996	1.68 / 5'6"	Women's 50m Freestyle	25.25
			Women's 100m Freestyle	55.86
			Women's 50m Butterfly	27.40
ERASMUS Douglas	4 APR 1990	1.75 / 5'9"	Men's 50m Freestyle	22.47
			Men's 100m Freestyle	50.31
			Men's 50m Butterfly	24.05
JIMMIE Clayton	10 JUL 1995	1.85 / 6'1"	Men's 50m Freestyle	
			Men's 100m Freestyle	
			Men's 50m Butterfly	
			Men's 100m Butterfly	
le CLOS Chad	12 APR 1992	1.82 / 6'0"	Men's 50m Freestyle	23.80
			Men's 100m Freestyle	49.25
			Men's 100m Butterfly	51.16
			Men's 200m Butterfly	1:54.15
SATES Matthew	28 JUL 2003	-	Men's 50m Freestyle	24.25
			Men's 200m Breaststroke	2:19.26
			Men's 100m Butterfly	54.75
			Men's 200m Butterfly	2:10.48
			Men's 200m Individual Medley	2:05.0
			Men's 400m Individual Medley	
SWEENEY Ayrton	11 MAY 1993	1.84 / 6'0"	Men's 200m Freestyle	1:53.15
			Men's 400m Freestyle	
			Men's 200m Breaststroke	2:14.04
			Men's 200m Butterfly	2:07.08
			Men's 400m Individual Medley	4:17.67
RUS - Russian Federation				
CHUPKOV Anton	22 FEB 1997	1.88 / 6'2"	Men's 100m Breaststroke	59.06
			Men's 200m Breaststroke	2:06.12
MOROZOV Vladimir	16 JUN 1992	-	Men's 50m Freestyle	21.27
			Men's 100m Freestyle	47.88
			Men's 50m Backstroke	24.29
SIMONOVA Vitalina	18 SEP 1992	-	Women's 50m Freestyle	26.99
			Women's 100m Freestyle	58.00
			Women's 200m Freestyle	2:05.06
			Women's 400m Freestyle	4:25.62
			Women's 800m Freestyle	9:01.22
			Women's 50m Backstroke	31.4
			Women's 100m Backstroke	1:08.08
			Women's 200m Backstroke	
			Women's 50m Breaststroke	32.01
			Women's 100m Breaststroke	1:07.56
			Women's 200m Breaststroke	2:23.86
			Women's 50m Butterfly	28.72
			Women's 100m Butterfly	1:04.29
			Women's 200m Individual Medley	2:18.43
			Women's 400m Individual Medley	4:52.49

















DOHA (QAT) 2019

Mixed Mixte

Entry List by NAT

As of TUE 5 NOV 2019

NAT	Date of Birth	Height m / ft in	Event	Entry Time
SGP - Singapore				
ANG Erasmus	12 NOV 2000	-	Men's 100m Freestyle	52.7
			Men's 200m Freestyle	1:54.0
			Men's 400m Freestyle	4:06.6
			Men's 100m Butterfly	1:00.6
			Men's 200m Individual Medley	2:08.9
CHAN Marina	24 DEC 1997	1.67 / 5'6"	Women's 50m Freestyle	26.3
			Women's 100m Freestyle	57.7
			Women's 200m Freestyle	2:08.8
			Women's 50m Backstroke	30.9
			Women's 50m Butterfly	27.7
			Women's 100m Butterfly	1:02.2
LIM Xiang Qi Amanda	8 JAN 1993	1.70 / 5'7"	Women's 50m Freestyle	25.3
Livi Ading Qi Amanda	0 0/114 1000	1.70707	Women's 100m Freestyle	56.4
TAN Luke Yu Yang	5 JUN 2002		Men's 200m Freestyle	1:54.8
TAN Luke Tu Tang	3 30N 2002	-		4:02.6
			Men's 400m Freestyle	
			Men's 1500m Freestyle	16:04.7
			Men's 100m Butterfly	59.6
			Men's 200m Butterfly	
BLO - Slovenia FAIN Katja	31 AUG 2001		Women's 50m Freestyle	25.7
FAIN Naya	31 AUG 2001	-	•	55.2 55.2
			Women's 100m Freestyle	
			Women's 200m Freestyle	1:58.8
			Women's 400m Freestyle	4:11.3
			Women's 200m Individual Medley	2:16.0
ODER Tjasa	22 JUN 1994	1.80 / 5'11"	Women's 400m Freestyle	4:13.6
			Women's 800m Freestyle	8:30.1
SUD - Sudan	40 OOT 4004	4 70 / 51711	Marila 50m Franciska	07.0
M AHMED Abdelaziz	12 OCT 1994	1.70 / 5'7"	Men's 50m Freestyle Men's 50m Butterfly	27.2 30.1
GUI - Switzerland				33
DJAKOVIC Antonio	8 OCT 2002	-	Men's 200m Freestyle	1:47.2
			Men's 400m Freestyle	3:47.8
			Men's 1500m Freestyle	
			Men's 100m Butterfly	
			Men's 200m Butterfly	
			Men's 200m Individual Medley	
			Men's 400m Individual Medley	
TOURETSKI Alexandra	20 SEP 1994	_	Women's 50m Freestyle	25.2
TOOKE TOK! Alexandra	20 SEF 1994	-	Women's 100m Freestyle	56.7
				26.1
			Women's 50m Butterfly	59.1
LICOLKOVA Meric	10 1111 1000	4 70 / EIO!!	Women's 100m Butterfly	
UGOLKOVA Maria	18 JUL 1989	1.73 / 5'8"	Women's 50m Freestyle	25.7
			Women's 100m Backstroke	1:01.5
			Women's 100m Butterfly	59.9
			Women's 200m Butterfly	
			Women's 200m Individual Medley	2:10.7
			Women's 400m Individual Medley	
SWE - Sweden	24 227 4222	4 00 / 01/1	W 150 5	
COLEMAN Michelle	31 OCT 1993	1.86 / 6'1"	Women's 50m Freestyle	24.2

















Mixed **Mixte**

Entry List by NAT

As of TUE 5 NOV 2019

NAT	Date of Birth	Height m / ft in	Event	Entry Time
			Women's 100m Freestyle	53.35
			Women's 200m Freestyle Women's 50m Butterfly	1:58.68 26.14
TKM - Turkmenistan				
ATAYEV Merdan	8 MAY 1995	1.97 / 6'6"	Men's 50m Backstroke	25.84
			Men's 100m Backstroke	55.3
			Men's 200m Backstroke	
GANDYMOV Batyr	29 JUN 2003	-	Men's 50m Freestyle	
			Men's 50m Butterfly	
			Men's 100m Butterfly	
GORSHKOV Valentin	14 FEB 1997	1.73 / 5'8"	Men's 100m Freestyle	
			Men's 50m Butterfly	
			Men's 100m Butterfly	
JORAYEV Agajan	31 JUL 1999	-	Men's 50m Freestyle	
			Men's 100m Freestyle	
			Men's 50m Butterfly	
MORGINSHTERN Anastasiya	29 OCT 2005	-	Women's 50m Freestyle	
			Women's 100m Freestyle	
			Women's 50m Butterfly	
SAPAROV Berdyguly	2 JAN 2001	-	Men's 50m Breaststroke	
			Men's 100m Breaststroke	
0510/01/01/4 5	00.1111/.0000	4.04 / 51511	Men's 200m Breaststroke	
SEMYONOVA Darya	28 MAY 2002	1.64 / 5'5"	Women's 50m Breaststroke	35.3
			Women's 100m Breaststroke	1:16.7
71101 07/57/100	45 MAY 2002		Women's 200m Breaststroke	04.5
ZHALAYEV Musa	15 MAY 2003	-	Men's 50m Freestyle	24.7
			Men's 100m Freestyle Men's 50m Backstroke	53.3
PE - Chinese Taipei				
CAI Bing Rong	17 DEC 1996	1.82 / 6'0"	Men's 200m Breaststroke	2:14.4
CHEN Chih-Ming	11 FEB 1999	-	Men's 50m Breaststroke	28.2
5.1 <u>2.1</u> 5.1	22 .000		Men's 100m Breaststroke	1:01.1
CHEN Szu-An	20 OCT 2000	-	Women's 200m Freestyle	2:03.8
			Women's 400m Freestyle	4:20.9
			Women's 100m Butterfly	
			Women's 200m Individual Medley	
CHEN Szu-Chi	20 JUN 2002	1.67 / 5'6"	Women's 50m Backstroke	29.3
			Women's 100m Backstroke	1:03.0
CHU Chen-Ping	23 OCT 1995	-	Men's 50m Butterfly	24.4
			Men's 100m Butterfly	53.5
HUANG Guo-Ting	22 APR 1999	1.78 / 5'10"	Men's 400m Freestyle	3:55.7
			Men's 1500m Freestyle	15:21.8
HUANG Mei-Chien	13 JUN 1998	-	Women's 50m Freestyle	25.7
			Women's 100m Freestyle	
			Women's 50m Butterfly	26.6
HUNG Chieh-Yu	17 JUL 2000	-	Women's 50m Breaststroke	32.8
			Women's 100m Breaststroke	1:12.2
			Women's 200m Breaststroke	2:32.2
LEE Yen-Ni	18 MAR 1996	-	Women's 50m Freestyle	27.8
			Women's 100m Freestyle	58.9

















Mixed Mixte

Entry List by NAT

As of TUE 5 NOV 2019

NAT	Date of Birth	Height m / ft in	Event	Entry Time
			Women's 200m Freestyle	2:05.61
LIU Pei-Yin	28 AUG 2002	_	Women's 50m Freestyle	
			Women's 100m Freestyle	
			Women's 100m Butterfly	
			Women's 200m Butterfly	
WANG Wan-Chen	5 OCT 2004	-	Women's 200m Backstroke	2:25.42
UKR - Ukraine				
FROLOV Sergii	14 APR 1992	1.85 / 6'1"	Men's 400m Freestyle	3:52.81
			Men's 1500m Freestyle	14:55.06
ROMANCHUK Mykhailo	7 AUG 1996	1.87 / 6'2"	Men's 400m Freestyle	3:45.18
			Men's 1500m Freestyle	14:36.88
USA - United States of America				
ANDREW Michael	18 APR 1999	1.96 / 6'5"	Men's 50m Freestyle	21.46
			Men's 100m Freestyle	
			Men's 50m Backstroke	24.39
			Men's 100m Backstroke	53.40
			Men's 50m Breaststroke	26.88
			Men's 100m Breaststroke	59.38
			Men's 50m Butterfly	22.80
			Men's 100m Butterfly	51.53
			Men's 200m Individual Medley	1:57.49
YEM - Yemen				
AL-NEHMI Y.M.Y.	9 AUG 1992	1.80 / 5'11"	Men's 50m Freestyle	
			Men's 50m Butterfly	

Legend:

Information not available

















DOHA (QAT) 2019

November 7 - 9

Women's 400m Freestyle 400 m nage libre - femmes

Entry List by Event

As of TUE 5 NOV 2019

Event Number 1

	Record		Splits		Name	NAT Code	Location	Date
WR	3:56.46	57.05	1:57.11	2:57.62	LEDECKY Katie	USA	Rio de Janeiro (BRA)	7 AUG 2016
wc	4:04.26	59.32	2:00.92	3:02.58	BOYLE Lauren	NZL	Dubai (UAE)	7 NOV 2015
WJ	3:58.37	57.87	1:58.30	2:58.74	LEDECKY Katie	USA	Gold Coast (AUS)	21 AUG 2014

Number of entries: 21

Name	NAT Code	Date of Birth	Location of Performance	Date of Performance	Entry Time
HOSSZU Katinka	HUN	3 MAY 1989			4:05.16
KAHLER Marlene	AUT	15 MAY 2001			4:10.49
HINES Phoebe	AUS	31 AUG 1998			4:11.26
FAIN Katja	SLO	31 AUG 2001			4:11.39
SHERIDAN Mikkayla	AUS	20 JAN 1995			4:11.73
MORIYAMA Yukimi	JPN	9 AUG 1996			4:12.83
ODER Tjasa	SLO	22 JUN 1994			4:13.68
GAMEZ MATOS Elisbet	CUB	17 JAN 1997			4:14.70
JAKABOS Zsuzsanna	HUN	3 APR 1989			4:14.70
CHEN Szu-An	TPE	20 OCT 2000			4:20.93
SIMONOVA Vitalina	RUS	18 SEP 1992			4:25.62
JONES Isabella Gracey	CLB	19 MAY 2005			4:28.60
OPATRIL Lena	AUT	7 JUN 1999			4:29.19
SZILAGYI Liliana	HUN	19 NOV 1996			4:34.49
GIRARD Kiara	CLB	30 JUL 2005			4:55.53
BARON Jordan	CLB	9 MAR 2003			4:56.95
AOUN Rafqa	LBN	30 JUN 2003			
BAILEY Meg	AUS	3 OCT 1996			
QUINN Jessie Mary	AUS	18 AUG 1993			
TABBARA Marya	LBN	8 JUL 2002			
ZHAO Yutong	CHN	18 FEB 2005			

Lе	a	Δ	r	ľ	1.
	ອ	·	•	••	••

WC World Cup Record WJ World Junior Record WR World Record

Official Timekeeping by Omega



















DOHA (QAT) 2019

Men's 400m Freestyle 400 m nage libre - hommes

Entry List by Event

As of TUE 5 NOV 2019

Event Number 2

	Record		Splits		Name	NAT Code	Location	Date
WR	3:40.07	54.42	1:51.02	2:47.17	BIEDERMANN Paul	GER	Rome (ITA)	26 JUL 2009
wc	3:43.91	53.66	1:51.02	2:48.29	RAPSYS Danas	LTU	Jinan (CHN)	8 AUG 2019
WJ	3:44.60	53.35	1:50.26	2:47.72	HORTON Mack	AUS	Brisbane (AUS)	1 APR 2014

Number of entries: 28

Name	NAT Code	Date of Birth	Location of Performance	Date of Performance	Entry Time
RAPSYS Danas	LTU	21 MAY 1995			3:43.36
ROMANCHUK Mykhailo	UKR	7 AUG 1996			3:45.18
DJAKOVIC Antonio	SUI	8 OCT 2002			3:47.89
WOJDAK Wojciech	POL	13 MAR 1996			3:47.89
MICKA Jan	CZE	15 JAN 1995			3:48.46
ZABOROWSKI Filip	POL	25 JUL 1994			3:49.72
HOLLO Balazs	HUN	10 FEB 1999			3:51.03
FROLOV Sergii	UKR	14 APR 1992			3:52.81
ROBERTS Wesley Tikiariki	COK	24 JUN 1997			3:54.08
VERRASZTO David	HUN	22 AUG 1988			3:55.60
HUANG Guo-Ting	TPE	22 APR 1999			3:55.71
GYURTA Gergely	HUN	12 SEP 1991			3:56.36
HERTZ Joshua	AUS	12 MAR 1996			3:56.63
STABER Patrick	AUT	2 JUN 1996			3:59.39
MATEOS Matheo	PAR	10 NOV 2000			4:00.39
TAN Luke Yu Yang	SGP	5 JUN 2002			4:02.68
BARRETO Miguel	PHI	13 SEP 2003			4:06.53
ANG Erasmus	SGP	12 NOV 2000			4:06.68
STERLING Evan	CLB	10 DEC 2004			4:25.00
SALAH Kareem Salama A	QAT	25 APR 2005			4:25.78
SHAHOV Shamil	CLB	3 MAY 2004			4:34.20
HUSSAIN Mohammed Fahad M I	QAT	1 MAY 2004			4:36.01
AL-KHULAIFI Yacob	QAT	28 MAY 2001			
AL-NUAIMI Ali Abdulla A A	QAT	26 MAR 2006			
FOLDHAZI David	HUN	6 JAN 1995			
GRAHAM Alexander	AUS	28 APR 1995			
SAMARA Ahmad	QAT	17 NOV 2002			
SWEENEY Ayrton	RSA	11 MAY 1993			

ı	Le	g	е	n	d	:

wc World Cup Record WJ World Junior Record WR World Record





















DOHA (QAT) 2019

November 7 - 9

Women's 50m Backstroke

Entry List by Event

As of TUE 5 NOV 2019

Event Number 3

	Record	Name	NAT Code	Location	Date
WR	26.98	LIU Xiang	CHN	Jakarta (INA)	21 AUG 2018
WC	27.35	LIU Xiang	CHN	Jinan (CHN)	8 AUG 2019
WJ	27.49	ATHERTON Minna	AUS	Brisbane (AUS)	29 JAN 2016

Number of entries: 22

Name	NAT Code	Date of Birth	Location of Performance	Date of Performance	Entry Time
MEDEIROS Etiene	BRA	24 MAY 1991			27.36
TOUSSAINT Kira	NED	22 MAY 1994			27.63
McKEOWN Kaylee	AUS	12 JUL 2001			27.65
PILHATSCH Caroline	AUT	1 MAR 1999			27.77
SEEBOHM Emily	AUS	5 JUN 1992			27.99
HOSSZU Katinka	HUN	3 MAY 1989			28.37
HERASIMOWICZ Zuzanna	POL	7 JUL 2002			28.93
CHEN Szu-Chi	TPE	20 JUN 2002			29.30
CAMPBELL Bronte	AUS	14 MAY 1994			29.42
NAZAROVA Diana	KAZ	2 JUN 2000			29.51
GRABOWSKI Lena	AUT	10 SEP 2002			29.53
ALKHALDI Jasmine	PHI	20 JUN 1993			30.24
KHOURY Marie	LBN	4 MAY 2001			30.39
CHAN Marina	SGP	24 DEC 1997			30.94
SIMONOVA Vitalina	RUS	18 SEP 1992			31.44
GILFORD Maisie	CLB	9 SEP 2003			33.20
LITTLEJOHN Juliusa	CLB	7 FEB 2005			36.00
KHADDAJ Caren	CLB	27 AUG 2005			37.00
ZAMBRANO Mariel	CLB	29 JUN 2005			37.30
LIU Yiwen	CHN	16 AUG 2004			
van BREUGEL Cassandra	AUS	28 MAR 1994			
WANG Jiayin	CHN	3 JAN 2007			

Legend:					
WC	World Cup Record	WJ	World Junior Record	WR	World Record

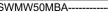


















FINA Swimming World Cup 2019 Doha (QAT) November 7 - 9



DOHA (QAT) 2019

Men's 200m Backstroke 200 m dos - hommes

Entry List by Event

As of TUE 5 NOV 2019

Event Number 4

	Record		Splits		Name	NAT Code	Location	Date
WR	1:51.92	26.52	54.90	1:23.30	PEIRSOL Aaron	USA	Rome (ITA)	31 JUL 2009
wc	1:53.17	26.39	55.16	1:24.66	LARKIN Mitchell	AUS	Dubai (UAE)	7 NOV 2015
WJ	1:55.14	26.99	56.14	1:25.97	KOLESNIKOV Kliment	RUS	Budapest (HUN)	28 JUL 2017

Number of entries: 16

Name	NAT Code	Date of Birth	Location of Performance	Date of Performance	Entry Time
SUNAMA Keita	JPN	8 MAY 1995			1:55.54
SKIERKA Jakub	POL	4 OCT 1998			1:57.61
WOODWARD Bradley	AUS	5 JUL 1998			1:57.66
TSMYH Mikita	BLR	15 APR 1997			2:00.19
ARDJOUNE Abdellah	ALG	21 FEB 2001			2:00.38
VERRASZTO David	HUN	22 AUG 1988			2:02.87
SZWEDZKI Dawid	POL	18 APR 1994			2:03.83
BOOTH Shaye	AUS	8 DEC 2000			2:06.15
BUJAK Dominik	POL	27 APR 1999			2:06.17
HOCKIN BRUSQUETTI Charles	PAR	4 NOV 1989			2:06.22
FOLDHAZI David	HUN	6 JAN 1995			2:06.82
KHALIL Abdulrahman	CLB	17 SEP 2004			2:30.10
ABOUELELA Youssef	QAT	19 JAN 2005			
ATAYEV Merdan	TKM	8 MAY 1995			
GEORGEVITS Matt	AUS	9 FEB 1996			
NIKLES Christian	BRU	26 DEC 1997			

Legend:					
wc	World Cup Record	WJ	World Junior Record	WR	World Record

Official Timekeeping by Omega

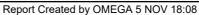
















DOHA (QAT) 2019

November 7 - 9

Women's 200m Butterfly 200 m papillon - femmes

Entry List by Event

As of TUE 5 NOV 2019

Event Number 5

	Record		Splits		Name	NAT Code	Location	Date
WR	2:01.81	27.19	58.08	1:30.20	LIU Zige	CHN	Jinan (CHN)	21 OCT 2009
wc	2:06.33	29.25	1:01.35	1:34.16	ADAMS Cammille	USA	Moscow (RUS)	12 AUG 2015
WJ	2:06.29				HASEGAWA Suzuka	JPN	Aichi (JPN)	13 APR 2017

Number of entries: 12

Name	NAT Code	Date of Birth	Location of Performance	Date of Performance	Entry Time
HOSSZU Katinka	HUN	3 MAY 1989			2:06.62
JAKABOS Zsuzsanna	HUN	3 APR 1989			2:07.48
SZILAGYI Liliana	HUN	19 NOV 1996			2:07.67
HUFNAGL Claudia	AUT	20 MAY 1996			2:10.32
VERRASZTO Evelin	HUN	17 JUL 1989			2:12.83
SHERIDAN Mikkayla	AUS	20 JAN 1995			2:13.10
BAILEY Meg	AUS	3 OCT 1996			2:13.93
ABOU NAFEH Faye	LBN	2 MAR 2003			
KIM Seoyeong	KOR	17 MAR 1994			
LIU Pei-Yin	TPE	28 AUG 2002			
SIQUEIRA ALMEIDA Nathalia	BRA	14 DEC 1996			
UGOLKOVA Maria	SUI	18 JUL 1989			

Legend:					
NC	World Cup Record	WJ	World Junior Record	WR	World Record

Official Timekeeping by Omega



















DOHA (QAT) 2019

Men's 100m Butterfly 100 m papillon - hommes

Entry List by Event

As of TUE 5 NOV 2019

Event Number 6

	Record	Split	Name	NAT Code	Location	Date
WR	49.50	22.83	DRESSEL Caeleb	USA	Gwangju (KOR)	26 JUL 2019
wc	51.04	24.07	le CLOS Chad	RSA	Chartres (FRA)	16 AUG 2015
WJ	50.62	23.85	MILAK Kristof	HUN	Budapest (HUN)	29 JUL 2017

Number of entries: 43

Name	NAT Code	Date of Birth	Location of Performance	Date of Performance	Entry Time
le CLOS Chad	RSA	12 APR 1992			51.16
SZABO Szebasztian	HUN	11 MAR 1996			51.28
ANDREW Michael	USA	18 APR 1999			51.53
TSURKIN Yauhen	BLR	9 DEC 1990			51.97
MAJERSKI Jakub	POL	18 AUG 2000			52.17
POPRAWA Michal	POL	2 NOV 1994			52.35
HEINTZ Philip	GER	21 FEB 1991			52.41
MARGEVICIUS Deividas	LTU	26 APR 1995			52.55
CHUDY Michal	POL	21 JUN 1997			52.58
MARKS Edward	AUS	7 JUN 1996			52.97
SUNAMA Keita	JPN	8 MAY 1995			53.01
POYTAKIVI Riku	FIN	1 MAY 1993			53.26
HOCKIN Benjamin	PAR	27 SEP 1986			53.43
LUNAK Sebastian	CZE	12 JAN 2002			53.52
LEWIS Clyde	AUS	25 SEP 1997			53.53
CHAN Jie	MAS	24 DEC 1995			53.56
CHU Chen-Ping	TPE	23 OCT 1995			53.58
GONCHE Matheus	BRA	5 JAN 1999			53.71
SYOUD Jaouad	ALG	17 SEP 1999			54.39
GSCHWENTNER Xaver	AUT	26 AUG 1999			54.63
QALI Abbas	KUW	11 OCT 1992			54.67
SATES Matthew	RSA	28 JUL 2003			54.75
YAVARI FOROUSHANI Alireza	IRI	4 MAY 2000			54.85
ANSARI Mehdi	IRI	29 OCT 1994			54.88
BIBBY Luke Nicholas	AUS	4 JUL 1995			55.59
VALIZADE Ramil	AZE	16 FEB 2004			56.12
STABER Patrick	AUT	2 JUN 1996			56.41
LIN Sizhuang	MAC	29 MAR 1999			58.31
TAN Luke Yu Yang	SGP	5 JUN 2002			59.64
ANG Erasmus	SGP	12 NOV 2000			1:00.64
ELHAMAYDA Tameea	QAT	12 SEP 2006			1:01.30
MAHMOUD Mohamed	QAT	16 NOV 2003			1:02.43
GIRARD Matthyas	CLB	12 AUG 2003			1:05.64
DANGI Yashraj	CLB	31 MAR 2005			1:08.10
AL-KHANJI Mohammed Ali H R	QAT	15 JUL 2005			1:14.95
DJAKOVIC Antonio	SUI	8 OCT 2002			
GANDYMOV Batyr	TKM	29 JUN 2003			
GORSHKOV Valentin	TKM	14 FEB 1997			
GRAHAM Alexander	AUS	28 APR 1995			
JIMMIE Clayton	RSA	10 JUL 1995			

Official Timekeeping by Omega















November 7 - 9

Men's 100m Butterfly 100 m papillon - hommes

Entry List by Event

As of TUE 5 NOV 2019

Event Number 6

Number of entries: 43

Name	NAT Code	Date of Birth	Location of Performance	Date of Performance	Entry Time
LI Xubin	MAC	15 JAN 2004			
SANTANA Matheus	BRA	2 APR 1996			
SOBH Rayan	LBN	22 JUN 2001			

Legend:

wc World Cup Record WJ World Junior Record WR World Record



















DOHA (QAT) 2019

Women's 200m Breaststroke 200 m brasse - femmes

Entry List by Event

As of TUE 5 NOV 2019

Event Number 7

	Record		Splits		Name	NAT Code	Location	Date
WR	2:19.11	31.80	1:07.27	1:42.89	PEDERSEN Rikke	DEN	Barcelona (ESP)	1 AUG 2013
wc	2:22.35	32.63	1:09.58	1:45.98	SCHOENMAKER Tatjana	RSA	Tokyo (JPN)	2 AUG 2019
WJ	2:19.64	32.10	1:07.59	1:43.52	GUNES Viktoria	TUR	Singapore (SGP)	30 AUG 2015

Number of entries: 13

Name	NAT Code	Date of Birth	Location of Performance	Date of Performance	Entry Time
SIMONOVA Vitalina	RUS	18 SEP 1992			2:23.86
BEKESI Eszter	HUN	19 JAN 2002			2:25.49
HALLMANN Weronika	POL	20 JUL 2000			2:29.59
GUTTMANN Elena	AUT	31 OCT 2001			2:30.10
HOSSZU Katinka	HUN	3 MAY 1989			2:31.64
HUNG Chieh-Yu	TPE	17 JUL 2000			2:32.20
BARON Jordan	CLB	9 MAR 2003			2:49.73
HAMPEL Pia	CLB	25 JAN 2002			2:52.22
DELA CRUZ Thanya Angelyn Cacho	PHI	1 FEB 2003			
QUINN Jessie Mary	AUS	18 AUG 1993			
SEMYONOVA Darya	TKM	28 MAY 2002			
SONG Zixin	CHN	14 AUG 2004			
van BREUGEL Cassandra	AUS	28 MAR 1994			

	Legend:	
- 1	MIC	14/

WC World Cup Record WJ World Junior Record WRWorld Record

















DOHA (QAT) 2019

Men's 100m Breaststroke 100 m brasse - hommes

Entry List by Event

As of TUE 5 NOV 2019

Event Number 8

	Record	Split	Name	NAT Code	Location	Date
WR	56.88	26.63	PEATY Adam	GBR	Gwangju (KOR)	21 JUL 2019
wc	58.73	27.18	SHYMANOVICH Ilya	BLR	Tokyo (JPN)	2 AUG 2019
WJ	59.01	27.48	MARTINENGHI Nicolo	ITA	Indianapolis (USA)	23 AUG 2017

Number of entries: 41

Name	NAT Code	Date of Birth	Location of Performance	Date of Performance	Entry Time
KOSEKI Yasuhiro	JPN	14 MAR 1992			58.86
CHUPKOV Anton	RUS	22 FEB 1997			59.06
PACKARD Jake	AUS	20 JUN 1994			59.20
ANDREW Michael	USA	18 APR 1999			59.38
KAMMINGA Arno	NED	22 OCT 1995			59.39
LIMA Felipe	BRA	5 APR 1985			59.56
SIDLAUSKAS Andrius	LTU	6 APR 1997			59.62
SCHWINGENSCHLOGL Fabian	GER	15 AUG 1991			1:00.11
CAVE Daniel	AUS	9 FEB 1999			1:00.18
ROTHBAUER Christopher	AUT	29 JAN 1998			1:00.59
WILLIAMSON Sam	AUS	19 DEC 1997			1:00.61
BAYER Valentin	AUT	8 DEC 1999			1:00.83
CHEN Chih-Ming	TPE	11 FEB 1999			1:01.12
OBROVAC Nikola	CRO	18 JUN 1998			1:01.18
ROGUSKI Bart Omiej	POL	13 MAY 1993			1:02.09
CHAO Man Hou	MAC	21 FEB 1996			1:02.14
ARORA Ansh	IND	29 NOV 1998			1:05.12
TIROL Rian Marco Adiong	PHI	3 FEB 2001			1:05.88
LAO Chon Pong	MAC	26 OCT 1995			1:06.02
BIBBY Luke Nicholas	AUS	4 JUL 1995			1:06.30
AHMAD Muhammad	BRU	23 FEB 1998			1:06.51
AL-OBAIDLY Abdulaziz	QAT	28 SEP 2001			1:06.55
DALOUL Walid	QAT	14 JAN 1998			1:07.01
MARVAROV Mirjavohir	CLB	14 JUN 2002			1:08.80
SHAHOV Shamil	CLB	3 MAY 2004			1:11.55
MOHAMED Abdelrahman	QAT	15 SEP 2001			1:11.76
EL-HALAFAWY Hisham	CLB	25 NOV 2004			1:12.00
WONG Bernie	CLB	18 APR 2004			1:12.30
OJEIL Peter	LBN	10 JAN 2003			1:13.62
GIRARD Matthyas	CLB	12 AUG 2003			1:15.12
BERENDT Michael	CLB	28 MAY 2002			1:18.50
AWAD Abdelrahman	CLB	29 OCT 2005			1:19.50
GHANEM Abdelrhman	CLB	20 MAY 2006			1:20.00
WONG Bernie	CLB	18 APR 2004			1:20.10
FRANCESCHI Simone	CLB	4 SEP 2005			1:20.21
MARCZEWSKI Jan	CLB	8 SEP 2004			1:21.00
ALKHALDI Abdulla	QAT	10 NOV 2006			1:25.18
ABOUELELA Omar Ashraf A H	QAT	19 JAN 2005			
ASSI Sasha	LBN	11 MAR 2000			
HASSAAN Naser Yaser H E	QAT	31 JUL 1999			















DOHA (QAT) 2019

November 7 - 9

Men's 100m Breaststroke 100 m brasse - hommes

Entry List by Event

As of TUE 5 NOV 2019

Event Number 8

Number of entries: 41

Name	NAT Code	Date of Birth	Location of Performance	Date of Performance	Entry Time
SAPAROV Berdvauly	TKM	2 JAN 2001			

Legend:

wc World Cup Record WJ World Junior Record WRWorld Record

















DOHA (QAT) 2019

Women's 50m Freestyle 50 m nage libre - femmes

Entry List by Event

As of TUE 5 NOV 2019

Event Number 9

	Record	Name	NAT Code	Location	Date
WR	23.67	SJOESTROEM Sarah	SWE	Budapest (HUN)	29 JUL 2017
wc	23.83	SJOESTROEM Sarah	SWE	Kazan (RUS)	7 SEP 2018
WJ	24.33	IKEE Rikako	JPN	Tokyo (JPN)	15 SEP 2017

Number of entries: 38

Name	NAT Code	Date of Birth	Location of Performance	Date of Performance	Entry Time
CAMPBELL Cate	AUS	20 MAY 1992			23.81
CAMPBELL Bronte	AUS	14 MAY 1994			24.17
COLEMAN Michelle	SWE	31 OCT 1993			24.26
MEDEIROS Etiene	BRA	24 MAY 1991			24.53
OTTESEN Jeanette	DEN	30 DEC 1987			24.97
TOURETSKI Alexandra	SUI	20 SEP 1994			25.21
CHELIUS Emma	RSA	2 AUG 1996			25.25
HOSSZU Katinka	HUN	3 MAY 1989			25.28
GANGL Nina	AUT	4 DEC 2003			25.30
LIM Xiang Qi Amanda	SGP	8 JAN 1993			25.39
KUKLA Yolane	AUS	29 SEP 1995			25.55
ALKHALDI Jasmine	PHI	20 JUN 1993			25.64
KOLAROVA Anna	CZE	17 APR 1997			25.67
FAIN Katja	SLO	31 AUG 2001			25.71
UGOLKOVA Maria	SUI	18 JUL 1989			25.77
HUANG Mei-Chien	TPE	13 JUN 1998			25.79
KURDI Zsofia Petra	HUN	12 APR 2001			25.86
JAKABOS Zsuzsanna	HUN	3 APR 1989			25.92
CAVALCANTE de SOUZA Priscila Crist.	BRA	2 JUL 1994			26.13
VERRASZTO Evelin	HUN	17 JUL 1989			26.25
CHAN Marina	SGP	24 DEC 1997			26.37
OPATRIL Lena	AUT	7 JUN 1999			26.43
SHEIKHALIZADEHKHANGHAH Mariam	AZE	18 JUL 2004			26.68
GILFORD Maisie	CLB	9 SEP 2003			26.75
SIMONOVA Vitalina	RUS	18 SEP 1992			26.99
JONES Isabella Gracey	CLB	19 MAY 2005			27.54
BHATT Rujuta Deepan	IND	9 MAR 1996			27.68
LEE Yen-Ni	TPE	18 MAR 1996			27.83
KHOURY Marie	LBN	4 MAY 2001			27.85
BANAS Samantha	CLB	17 JUL 2005			28.00
SZILAGYI Liliana	HUN	19 NOV 1996			28.60
LITTLEJOHN Juliusa	CLB	7 FEB 2005			30.00
YOUNIS Loujen	CLB	7 JUN 2004			30.00
JARJOUR Christina	LBN	4 MAR 2003			
LIU Pei-Yin	TPE	28 AUG 2002			
MAALOUF Rea	LBN	22 MAR 2002			
MORGINSHTERN Anastasiya	TKM	29 OCT 2005			
VERSIANI FERREIRA Lorrane Cristina	BRA	17 MAR 1993			













FINA Swimming World Cup 2019 Doha (QAT) November 7 - 9



Women's 50m Freestyle 50 m nage libre - femmes

Entry List by Event

As of TUE 5 NOV 2019

Event Number 9

Number of entries: 38

Name	NAT	Date of Birth	Location of	Date of	Entry	
Name	Code	Date of Birth	Performance	Performance	Time	

Legend:

wc World Cup Record WJ World Junior Record WR World Record

Official Timekeeping by Omega




















DOHA (QAT) 2019

Men's 50m Freestyle 50 m nage libre - hommes

Entry List by Event

As of TUE 5 NOV 2019

Event Number 10

	Record	Name	NAT Code	Location	Date
WR	20.91	CIELO FILHO Cesar	BRA	Sao Paulo (BRA)	18 DEC 2009
wc	21.27	MOROZOV Vladimir	RUS	Singapore (SGP)	15 AUG 2019
WJ	21.75	ANDREW Michael	USA	Indianapolis (USA)	25 AUG 2017
=WJ	21.75	ANDREW Michael	USA	Indianapolis (USA)	26 AUG 2017

Number of entries: 87

Name	NAT Code	Date of Birth	Location of Performance	Date of Performance	Entry Time
MOROZOV Vladimir	RUS	16 JUN 1992			21.27
ANDREW Michael	USA	18 APR 1999			21.46
LOBANOVSKIJ Maxim	HUN	18 JAN 1996			21.79
PUTS Jesse	NED	1 AUG 1994			21.91
MATSUI Kosuke	JPN	28 MAR 1994			22.07
SANTANA Matheus	BRA	2 APR 1996			22.27
VARAKIN Alexandr	KAZ	17 FEB 1996			22.31
SZABO Szebasztian	HUN	11 MAR 1996			22.37
MACHEKIN Artsiom	BLR	20 JAN 1991			22.41
KHADE Virdhawal	IND	29 AUG 1991			22.43
ERASMUS Douglas	RSA	4 APR 1990			22.47
TSURKIN Yauhen	BLR	9 DEC 1990			22.53
HOCKIN Benjamin	PAR	27 SEP 1986			23.02
GHAREHHASSANLOO Benyamin	IRI	23 JUN 1999			23.11
LIM Keith Kit Sern	MAS	30 NOV 1997			23.28
LEWIS Clyde	AUS	25 SEP 1997			23.29
PRABHU Viraj Ashish	IND	16 MAY 1998			23.39
ABDULRAZZAQ Waleed	KUW	27 MAR 1998			23.54
SMITH John	CLB	25 OCT 1996			23.56
le CLOS Chad	RSA	12 APR 1992			23.80
FOLDHAZI David	HUN	6 JAN 1995			23.88
BIBBY Luke Nicholas	AUS	4 JUL 1995			23.90
HOCKIN BRUSQUETTI Charles	PAR	4 NOV 1989			24.11
SATES Matthew	RSA	28 JUL 2003			24.25
YAVARI FOROUSHANI Alireza	IRI	4 MAY 2000			24.48
ANDRES Jehan	CLB	27 AUG 2003			24.65
ZHALAYEV Musa	TKM	15 MAY 2003			24.71
PANACKAL Rohit	CLB	4 MAY 2002			24.85
AL-KHULAIFI Yacob	QAT	28 MAY 2001			24.89
ATEF Mostafa	CLB	25 OCT 1996			25.00
MARVAROV Mirjavohir	CLB	14 JUN 2002			25.40
STERLING Evan	CLB	10 DEC 2004			25.50
AL HADHARE Youssef	CLB	18 APR 2005			26.00
SAMEH Taher	CLB	26 OCT 2004			26.00
SHAKER Yahia	CLB	16 APR 2003			26.00
SHOOMAN Ali	CLB	24 AUG 2004			26.00
WOJDAK Wojciech	POL	13 MAR 1996			26.13
BAKR Ali Ahmed	CLB	19 JUL 2006			26.50
UNGER Daniel	CLB	10 OCT 2001			26.66
	Of	ficial Timekeepin	g by Omega		

















DOHA (QAT) 2019

Men's 50m Freestyle 50 m nage libre - hommes

Entry List by Event

As of TUE 5 NOV 2019

Event Number 10

Number of entries: 87

Name	NAT Code	Date of Birth	Location of Performance	Date of Performance	Entry Time
COOREMAN Lars	CLB	25 MAR 2004			26.81
AL-QAET Mohammed Homoud	CLB	30 OCT 2002			27.00
ZAKI Moustafa	CLB	27 OCT 2003			27.00
SAMARA Ahmad	QAT	17 NOV 2002			27.03
GAMALELDIN Yousef	CLB	15 DEC 2004			27.23
M AHMED Abdelaziz	SUD	12 OCT 1994			27.24
WONG Bernie	CLB	18 APR 2004			27.49
ABDELRAHIM Mouadh Al Asaad	CLB	2 MAR 2003			27.50
AFIFI Ali	CLB	27 DEC 2003			27.50
KHALFAN Ahmed	CLB	24 NOV 2003			27.53
ABOUELLATTA Mohamed	CLB	23 AUG 2004			27.64
SALEH Moaaz	CLB	1 SEP 2005			27.70
FRANCESCHI Simone	CLB	4 SEP 2005			27.83
DAHAB Islam	CLB	9 MAR 2004			27.84
ABDELRAHMAN Bardini Abdelrahman	CLB	6 MAY 2003			28.00
AWAD Abdelrahman	CLB	29 OCT 2005			28.00
BATISTA Julian	CLB	26 SEP 2002			28.00
ERWEE Jude	CLB	21 OCT 2004			28.00
GHANEM Abdelrhman	CLB	20 MAY 2006			28.00
HUSSEIN Amro Ahmed	CLB	21 JUN 2005			28.00
KIS Daniel	CLB	16 JUL 2002			28.00
MARCZEWSKI Jan	CLB	8 SEP 2004			28.00
NAHALI Youssef	CLB	5 MAR 2005			28.00
SAKR Youssef	CLB	11 MAY 2004			28.12
EHAB Zyad	CLB	15 JUL 2005			28.22
EL BEZRY Yousef	CLB	6 MAR 2005			28.22
EL FEKI Abdelrahman	CLB	18 APR 2005			28.22
MOUSTAFA Omar	CLB	19 MAR 2007			28.22
RAWI Mohamed	CLB	30 JUL 2006			28.22
THOMPSON Adam	CLB	12 SEP 2005			28.30
ABDELHAMID Ahmed Samer	CLB	5 MAY 2004			28.50
KHEDDACHE Nour Eddine	QAT	17 AUG 2004			29.49
AL-NUAIMI Ali Abdulla A A	QAT	26 MAR 2006			30.67
AL-KHANJI Mohammed Ali H R	QAT	15 JUL 2005			32.58
AL BAWWAB Yazan	PLE	30 OCT 1999			
AL-NEHMI Yousef Mohammed Yahya	YEM	9 AUG 1992			
AL-OBAIDLY Abdulaziz	QAT	28 SEP 2001			
ASSI Sasha	LBN	11 MAR 2000			
DAVIS Matthew	AUS	6 APR 1996			
F A S ALDAWAIHI Abdulrazaq	KUW	17 JAN 2000			
GANDYMOV Batyr	TKM	29 JUN 2003			
GEORGEVITS Matt	AUS	9 FEB 1996			
JIMMIE Clayton	RSA	10 JUL 1995			
JORAYEV Agajan	TKM	31 JUL 1999			
LI Xubin	MAC	15 JAN 2004			















DOHA (QAT) 2019

November 7 - 9
Men's 50m Freestyle

50 m nage libre - hommes

Entry List by Event

As of TUE 5 NOV 2019

Event Number 10

Number of entries: 87

Name	NAT Code	Date of Birth	Location of Performance	Date of Performance	Entry Time
LINHARES PEREIRA Andre	BRA	7 DEC 1993			
POPRAWA Michal	POL	2 NOV 1994			
SOBH Rayan	LBN	22 JUN 2001			

Legend:								
=	Equal record	WC	World Cup Record	WJ	World Junior Record	WR	World Record	

Official Timekeeping by Omega















DOHA (QAT) 2019

November 7 - 9

Women's 400m Individual Medley 400 m quatre nages individuel - femmes

Entry List by Event

As of TUE 5 NOV 2019

Event Number 11

	Record		Splits		Name	NAT Code	Location	Date
WR	4:26.36	1:00.91	2:08.39	3:24.50	HOSSZU Katinka	HUN	Rio de Janeiro (BRA)	6 AUG 2016
wc	4:32.30	1:02.16	2:12.62	3:29.33	HOSSZU Katinka	HUN	Tokyo (JPN)	3 AUG 2019
WJ	4:38.53	1:04.25	2:17.68	3:34.42	VAZQUEZ RUIZ Alba	ESP	Budapest (HUN)	20 AUG 2019

Number of entries: 12

Name	NAT Code	Date of Birth	Location of Performance		ntry ime
HOSSZU Katinka	HUN	3 MAY 1989		4:30	0.39
KIM Seoyeong	KOR	17 MAR 1994		4:37	7.43
JAKABOS Zsuzsanna	HUN	3 APR 1989		4:38	8.48
BAILEY Meg	AUS	3 OCT 1996		4:41	1.61
SHERIDAN Mikkayla	AUS	20 JAN 1995		4:46	6.94
HUFNAGL Claudia	AUT	20 MAY 1996		4:47	7.64
SIMONOVA Vitalina	RUS	18 SEP 1992		4:52	2.49
HAMPEL Pia	CLB	25 JAN 2002		5:26	6.18
GIRARD Kiara	CLB	30 JUL 2005		5:49	9.90
QUINN Jessie Mary	AUS	18 AUG 1993			
SONG Zixin	CHN	14 AUG 2004			
UGOLKOVA Maria	SUI	18 JUL 1989			

Legend:						
wc	World Cup Record	WJ	World Junior Record	WR	World Record	

Official Timekeeping by Omega







Page 1/1













Men's 1500m Freestyle 1 500 m nage libre - hommes

Entry List by Event

As of TUE 5 NOV 2019

Event Number 12

	Record		Spl	lits		Name	NAT Code	Location	Date
WR	14:31.02	55.80	1:54.31	3:51.50	7:45.45	SUN Yang	CHN	London (GBR)	4 AUG 2012
wc	14:55.06	57.59	1:57.47	3:57.22	7:56.96	PALTRINIERI Gregorio	ITA	Moscow (RUS)	12 AUG 2015
WJ	14:46.09	56.52	1:55.88	3:55.53	7:53.07	GRGIC Franko	CRO	Budapest (HUN)	25 AUG 2019

Number of entries: 17

Name	NAT Code	Date of Birth	Location of Performance	Date of Performance	Entry Time
ROMANCHUK Mykhailo	UKR	7 AUG 1996			14:36.88
MICKA Jan	CZE	15 JAN 1995			14:48.52
FROLOV Sergii	UKR	14 APR 1992			14:55.06
WOJDAK Wojciech	POL	13 MAR 1996			14:59.99
GYURTA Gergely	HUN	12 SEP 1991			15:04.39
HUANG Guo-Ting	TPE	22 APR 1999			15:21.88
ZABOROWSKI Filip	POL	25 JUL 1994			15:27.62
TAN Luke Yu Yang	SGP	5 JUN 2002			16:04.70
BARRETO Miguel	PHI	13 SEP 2003			17:03.55
MOHAMED Abdelrahman	QAT	15 SEP 2001			17:29.02
SALAH Kareem Salama A	QAT	25 APR 2005			17:31.34
DJAKOVIC Antonio	SUI	8 OCT 2002			
ELHAMAYDA Tameea	QAT	12 SEP 2006			
HERTZ Joshua	AUS	12 MAR 1996			
RAPSYS Danas	LTU	21 MAY 1995			
SHEMBEREV Maksym	AZE	25 SEP 1993			
WOODWARD Bradley	AUS	5 JUL 1998			

Legend:
14/0

WC World Cup Record WJ World Junior Record WR World Record



















DOHA (QAT) 2019

Men's 50m Backstroke

Entry List by Event

As of TUE 5 NOV 2019

Event Number 13

	Record	Name	NAT Code	Location	Date
WR	24.00	KOLESNIKOV Kliment	RUS	Glasgow (GBR)	4 AUG 2018
wc	24.40	MOROZOV Vladimir	RUS	Singapore (SGP)	16 AUG 2019
WJ	24.00	KOLESNIKOV Kliment	RUS	Glasgow (GBR)	4 AUG 2018

Number of entries: 45

Name	NAT Code	Date of Birth	Location of Performance	Date of Performance	Entry Time
MOROZOV Vladimir	RUS	16 JUN 1992			24.29
ANDREW Michael	USA	18 APR 1999			24.39
TSMYH Mikita	BLR	15 APR 1997			24.66
STOKOWSKI Kacper	POL	6 JAN 1999			25.22
PUTS Jesse	NED	1 AUG 1994			25.45
HOCKIN BRUSQUETTI Charles	PAR	4 NOV 1989			25.46
WOODWARD Bradley	AUS	5 JUL 1998			25.59
ARDJOUNE Abdellah	ALG	21 FEB 2001			25.61
ATAYEV Merdan	TKM	8 MAY 1995			25.84
SUNAMA Keita	JPN	8 MAY 1995			26.11
BOOTH Shaye	AUS	8 DEC 2000			26.26
CHUDY Michal	POL	21 JUN 1997			26.47
TSURKIN Yauhen	BLR	9 DEC 1990			26.56
SKIERKA Jakub	POL	4 OCT 1998			26.82
FOLDHAZI David	HUN	6 JAN 1995			26.89
PANACKAL Rohit	CLB	4 MAY 2002			27.50
ELHAMAYDA Tameea	QAT	12 SEP 2006			29.50
NATALI Emanuele	CLB	28 JUN 2003			29.72
AL HALBOUNI Ahmad	CLB	28 MAR 2003			30.00
STERLING Evan	CLB	10 DEC 2004			30.00
COOREMAN Lars	CLB	25 MAR 2004			32.01
RAWI Abdullah	CLB	10 APR 2002			32.23
ESPARES Reece	CLB	20 DEC 2002			33.84
NAHALI Youssef	CLB	5 MAR 2005			34.00
DAHAB Islam	CLB	9 MAR 2004			34.22
KHEDDACHE Nour Eddine	QAT	17 AUG 2004			34.81
AFIFI Ali	CLB	27 DEC 2003			34.82
KHALIL Abdulrahman	CLB	17 SEP 2004			35.04
THOMPSON Adam	CLB	12 SEP 2005			35.40
ALKHALDI Abdulla	QAT	10 NOV 2006			35.92
ABOUELLATTA Yassin	CLB	30 APR 2007			36.21
EL FEKI Abdelrahman	CLB	18 APR 2005			36.21
MOUSTAFA Omar	CLB	19 MAR 2007			36.21
RAWI Mohamed	CLB	30 JUL 2006			36.21
ABOUELELA Youssef	QAT	19 JAN 2005			
AL BAWWAB Yazan	PLE	30 OCT 1999			
AL-KHULAIFI Yousef	QAT	25 JAN 2005			
AL-NUAIMI Ali Abdulla A A	QAT	26 MAR 2006			
GEORGEVITS Matt	AUS	9 FEB 1996			
GRAHAM Alexander	AUS	28 APR 1995			
		ficial Timekeepin	g by Omega		













FINA Swimming World Cup 2019 Doha (QAT) November 7 - 9



DOHA (QAT) 2019

Men's 50m Backstroke

Entry List by Event

As of TUE 5 NOV 2019

Event Number 13

Number of entries: 45

Name	NAT Code	Date of Birth	Location of Performance	Date of Performance	Entry Time
KHADE Virdhawal	IND	29 AUG 1991			
MARKS Edward	AUS	7 JUN 1996			
NIKLES Christian	BRU	26 DEC 1997			
SZABO Szebasztian	HUN	11 MAR 1996			
ZHALAYEV Musa	TKM	15 MAY 2003			

Legend:						
WC	World Cup Record	WJ	World Junior Record	WR	World Record	

























DOHA (QAT) 2019

Women's 200m Freestyle 200 m nage libre - femmes

Entry List by Event

As of TUE 5 NOV 2019

Event Number 14

	Record		Splits		Name	NAT Code	Location	Date
WR	1:52.98	27.34	55.60	1:24.38	PELLEGRINI Federica	ITA	Rome (ITA)	29 JUL 2009
wc	1:55.41	26.88	55.82	1:25.82	HOSSZU Katinka	HUN	Dubai (UAE)	6 NOV 2015
WJ	1:55.43	27.00	56.54	1:26.15	YANG Junxuan	CHN	Gwangju (KOR)	24 JUL 2019

Number of entries: 26

Name	NAT Code	Date of Birth	Location of Performance	Date of Performance	Entry Time
HOSSZU Katinka	HUN	3 MAY 1989			1:57.18
SHERIDAN Mikkayla	AUS	20 JAN 1995			1:57.48
JAKABOS Zsuzsanna	HUN	3 APR 1989			1:58.40
COLEMAN Michelle	SWE	31 OCT 1993			1:58.68
FAIN Katja	SLO	31 AUG 2001			1:58.86
GAMEZ MATOS Elisbet	CUB	17 JAN 1997			2:00.25
VERRASZTO Evelin	HUN	17 JUL 1989			2:00.26
KAHLER Marlene	AUT	15 MAY 2001			2:00.56
OPATRIL Lena	AUT	7 JUN 1999			2:02.74
HUFNAGL Claudia	AUT	20 MAY 1996			2:02.94
HINES Phoebe	AUS	31 AUG 1998			2:03.32
CHEN Szu-An	TPE	20 OCT 2000			2:03.87
SIMONOVA Vitalina	RUS	18 SEP 1992			2:05.06
MORIYAMA Yukimi	JPN	9 AUG 1996			2:05.32
LEE Yen-Ni	TPE	18 MAR 1996			2:05.61
SZILAGYI Liliana	HUN	19 NOV 1996			2:05.70
GANGL Nina	AUT	4 DEC 2003			2:05.83
CHAN Marina	SGP	24 DEC 1997			2:08.86
JONES Isabella Gracey	CLB	19 MAY 2005			2:09.50
BANAS Samantha	CLB	17 JUL 2005			2:20.00
BARON Jordan	CLB	9 MAR 2003			2:21.68
GIRARD Kiara	CLB	30 JUL 2005			2:23.56
AOUN Rafqa	LBN	30 JUN 2003			
CAMPBELL Bronte	AUS	14 MAY 1994			
SIQUEIRA ALMEIDA Nathalia	BRA	14 DEC 1996			
TABBARA Marya	LBN	8 JUL 2002			

Legend:					
/C	World Cup Record	WJ	World Junior Record	WR	World Record



















DOHA (QAT) 2019

Men's 200m Individual Medley 200 m quatre nages individuel - hommes

Entry List by Event

As of TUE 5 NOV 2019

Event Number 15

	Record		Splits		Name	NAT Code	Location	Date
WR	1:54.00	24.89	53.48	1:26.51	LOCHTE Ryan	USA	Shanghai (CHN)	28 JUL 2011
wc	1:57.06	25.39	55.34	1:29.21	LARKIN Mitchell	AUS	Tokyo (JPN)	3 AUG 2019
WJ	1:57.06	25.21	55.79	1:28.93	QIN Haiyang	CHN	Budapest (HUN)	27 JUL 2017

Number of entries: 26

Name	NAT Code	Date of Birth	Location of Performance	Date of Performance	Entry Time
HEINTZ Philip	GER	21 FEB 1991			1:56.86
ANDREW Michael	USA	18 APR 1999			1:57.49
SUNAMA Keita	JPN	8 MAY 1995			1:58.70
RAPSYS Danas	LTU	21 MAY 1995			1:59.14
VERRASZTO David	HUN	22 AUG 1988			2:00.24
SYOUD Jaouad	ALG	17 SEP 1999			2:01.76
SIDLAUSKAS Andrius	LTU	6 APR 1997			2:01.95
SZWEDZKI Dawid	POL	18 APR 1994			2:02.00
HOLLO Balazs	HUN	10 FEB 1999			2:02.17
BUJAK Dominik	POL	27 APR 1999			2:02.81
STABER Patrick	AUT	2 JUN 1996			2:03.47
SATES Matthew	RSA	28 JUL 2003			2:05.01
BIBBY Luke Nicholas	AUS	4 JUL 1995			2:05.19
MATEOS Matheo	PAR	10 NOV 2000			2:07.84
ANG Erasmus	SGP	12 NOV 2000			2:08.92
AL-OBAIDLY Abdulaziz	QAT	28 SEP 2001			2:11.80
MARVAROV Mirjavohir	CLB	14 JUN 2002			2:18.05
MAHMOUD Mohamed	QAT	16 NOV 2003			2:19.69
OJEIL Peter	LBN	10 JAN 2003			2:22.91
ABOUELELA Omar Ashraf A H	QAT	19 JAN 2005			2:24.16
SHAHOV Shamil	CLB	3 MAY 2004			2:26.35
HAMPEL Tobias	CLB	13 SEP 2003			2:30.09
AWAD Abdelrahman	CLB	29 OCT 2005			2:34.00
DJAKOVIC Antonio	SUI	8 OCT 2002			
GEORGEVITS Matt	AUS	9 FEB 1996			
SAMARA Ahmad	QAT	17 NOV 2002			

L	е	g	е	r	1	d	:

wc World Cup Record WJ World Junior Record WR World Record





















DOHA (QAT) 2019

Women's 100m Backstroke 100 m dos - femmes

Entry List by Event

As of TUE 5 NOV 2019

Event Number 16

	Record	Split	Name	NAT Code	Location	Date
WR	57.57	27.74	SMITH Regan	USA	Gwangju (KOR)	28 JUL 2019
wc	58.34	28.54	SEEBOHM Emily	AUS	Doha (QAT)	3 NOV 2015
WJ	57.57	27.74	SMITH Regan	USA	Gwangju (KOR)	28 JUL 2019


Number of entries: 20

Name	NAT Code	Date of Birth	Location of Performance	Date of Performance	Entry Time
SEEBOHM Emily	AUS	5 JUN 1992			58.72
McKEOWN Kaylee	AUS	12 JUL 2001			59.10
HOSSZU Katinka	HUN	3 MAY 1989			59.48
TOUSSAINT Kira	NED	22 MAY 1994			59.80
MEDEIROS Etiene	BRA	24 MAY 1991			1:00.13
PILHATSCH Caroline	AUT	1 MAR 1999			1:01.07
HERASIMOWICZ Zuzanna	POL	7 JUL 2002			1:01.50
SHERIDAN Mikkayla	AUS	20 JAN 1995			1:01.55
UGOLKOVA Maria	SUI	18 JUL 1989			1:01.55
GRABOWSKI Lena	AUT	10 SEP 2002			1:01.85
CHEN Szu-Chi	TPE	20 JUN 2002			1:03.02
NAZAROVA Diana	KAZ	2 JUN 2000			1:03.38
REZVANTSEVA Anastassiya	KAZ	12 APR 2002			1:04.10
ALKHALDI Jasmine	PHI	20 JUN 1993			1:04.86
QUINN Jessie Mary	AUS	18 AUG 1993			1:07.25
SIMONOVA Vitalina	RUS	18 SEP 1992			1:08.08
KHOURY Marie	LBN	4 MAY 2001			1:10.21
LITTLEJOHN Juliusa	CLB	7 FEB 2005			1:19.00
LIU Yiwen	CHN	16 AUG 2004			
WANG Jiayin	CHN	3 JAN 2007			

Legend:					
wc	World Cup Record	WJ	World Junior Record	WR	World Record

Official Timekeeping by Omega



















Page 1/1







DOHA (QAT) 2019

Men's 50m Breaststroke

Entry List by Event

As of TUE 5 NOV 2019

Event Number 17

	Record	Name	NAT Code	Location	Date
WR	25.95	PEATY Adam	GBR	Budapest (HUN)	25 JUL 2017
WC	26.74	van der BURGH Cameron	RSA	Chartres (FRA)	15 AUG 2015
WJ	26.97	MARTINENGHI Nicolo	ITA	Riccione (ITA)	4 APR 2017

Number of entries: 45

Name	NAT Code	Date of Birth	Location of Performance	Date of Performance	Entry Time
LIMA Felipe	BRA	5 APR 1985			26.33
ANDREW Michael	USA	18 APR 1999			26.88
KOSEKI Yasuhiro	JPN	14 MAR 1992			27.01
SCHWINGENSCHLOGL Fabian	GER	15 AUG 1991			27.16
OBROVAC Nikola	CRO	18 JUN 1998			27.27
KAMMINGA Arno	NED	22 OCT 1995			27.36
CAVE Daniel	AUS	9 FEB 1999			27.57
SIDLAUSKAS Andrius	LTU	6 APR 1997			27.77
PACKARD Jake	AUS	20 JUN 1994			27.82
ROTHBAUER Christopher	AUT	29 JAN 1998			27.84
WILLIAMSON Sam	AUS	19 DEC 1997			27.89
CHAO Man Hou	MAC	21 FEB 1996			27.91
BAYER Valentin	AUT	8 DEC 1999			27.98
CHEN Chih-Ming	TPE	11 FEB 1999			28.27
ROGUSKI Bart Omiej	POL	13 MAY 1993			28.43
ARORA Ansh	IND	29 NOV 1998			29.38
BIBBY Luke Nicholas	AUS	4 JUL 1995			29.46
DALOUL Walid	QAT	14 JAN 1998			29.46
TIROL Rian Marco Adiong	PHI	3 FEB 2001			29.54
AL HADHARE Youssef	CLB	18 APR 2005			30.00
AHMAD Muhammad	BRU	23 FEB 1998			30.03
EL-HALAFAWY Hisham	CLB	25 NOV 2004			30.72
LAO Chon Pong	MAC	26 OCT 1995			30.84
MARVAROV Mirjavohir	CLB	14 JUN 2002			30.90
HASSAAN Naser Yaser H E	QAT	31 JUL 1999			31.49
UNGER Daniel	CLB	10 OCT 2001			31.50
AL-KHULAIFI Yousef	QAT	25 JAN 2005			33.31
SHAHOV Shamil	CLB	3 MAY 2004			33.45
WONG Bernie	CLB	18 APR 2004			33.50
OJEIL Peter	LBN	10 JAN 2003			33.75
AL-QAET Mohammed Homoud	CLB	30 OCT 2002			34.00
WONG Bernie	CLB	18 APR 2004			34.00
GHANEM Abdelrhman	CLB	20 MAY 2006			35.00
MARCZEWSKI Jan	CLB	8 SEP 2004			35.00
FRANCESCHI Simone	CLB	4 SEP 2005			35.27
GAMALELDIN Yousef	CLB	15 DEC 2004			35.32
RAWI Abdullah	CLB	10 APR 2002			35.32
AWAD Abdelrahman	CLB	29 OCT 2005			35.60
ABDELRAHMAN Bardini Abdelrahman	CLB	6 MAY 2003			36.00
ABOUELLATTA Yassin	CLB	30 APR 2007			36.10
	Of	ficial Timekeepin	g by Omega		















FINA Swimming World Cup 2019 Doha (QAT) November 7 - 9



Men's 50m Breaststroke

Entry List by Event

As of TUE 5 NOV 2019

Event Number 17

Number of entries: 45

Name	NAT Code	Date of Birth	Location of Performance	Date of Performance	Entry Time
DAHAB Islam	CLB	9 MAR 2004			36.10
EL BEZRY Yousef	CLB	6 MAR 2005			36.10
HUSSEIN Yousef Mohamed	CLB	24 AUG 2005			37.00
ASSI Sasha	LBN	11 MAR 2000			
SAPAROV Berdyguly	TKM	2 JAN 2001			

Legend:						
wc	World Cup Record	WJ	World Junior Record	WR	World Record	

Official Timekeeping by Omega













DOHA (QAT) 2019

November 7 - 9

Women's 50m Butterfly

Entry List by Event

As of TUE 5 NOV 2019

Event Number 18

	Record	Name	NAT Code	Location	Date
WR	24.43	SJOESTROEM Sarah	SWE	Boras (SWE)	5 JUL 2014
wc	25.22	SJOESTROEM Sarah	SWE	Doha (QAT)	14 SEP 2018
WJ	25.46	IKEE Rikako	JPN	Indianapolis (USA)	26 AUG 2017

Number of entries: 25

Name	NAT Code	Date of Birth	Location of Performance	Date of Performance	Entry Time
CAMPBELL Cate	AUS	20 MAY 1992			25.49
OTTESEN Jeanette	DEN	30 DEC 1987			25.76
COLEMAN Michelle	SWE	31 OCT 1993			26.14
TOURETSKI Alexandra	SUI	20 SEP 1994			26.19
HUANG Mei-Chien	TPE	13 JUN 1998			26.68
KUKLA Yolane	AUS	29 SEP 1995			26.71
SZILAGYI Liliana	HUN	19 NOV 1996			27.09
VERRASZTO Evelin	HUN	17 JUL 1989			27.29
CHELIUS Emma	RSA	2 AUG 1996			27.40
KOLAROVA Anna	CZE	17 APR 1997			27.42
ALKHALDI Jasmine	PHI	20 JUN 1993			27.43
CHAN Marina	SGP	24 DEC 1997			27.76
SHEIKHALIZADEHKHANGHAH Mariam	AZE	18 JUL 2004			28.16
CAVALCANTE de SOUZA Priscila Crist.	BRA	2 JUL 1994			28.54
SIMONOVA Vitalina	RUS	18 SEP 1992			28.72
McKEOWN Kaylee	AUS	12 JUL 2001			29.49
GILFORD Maisie	CLB	9 SEP 2003			30.61
BANAS Samantha	CLB	17 JUL 2005			31.00
JONES Isabella Gracey	CLB	19 MAY 2005			32.60
ABOU NAFEH Faye	LBN	2 MAR 2003			
BHATT Rujuta Deepan	IND	9 MAR 1996			
JARJOUR Christina	LBN	4 MAR 2003			
MAALOUF Rea	LBN	22 MAR 2002			
MEDEIROS Etiene	BRA	24 MAY 1991			
MORGINSHTERN Anastasiya	TKM	29 OCT 2005			

Legend

wc World Cup Record WJ World Junior Record WRWorld Record



















DOHA (QAT) 2019

Men's 100m Freestyle 100 m nage libre - hommes

Entry List by Event

As of TUE 5 NOV 2019

Event Number 19

	Record	Split	Name	NAT Code	Location	Date
WR	46.91	22.17	CIELO FILHO Cesar	BRA	Rome (ITA)	30 JUL 2009
wc	47.78	22.84	GRINEV Vladislav	RUS	Kazan (RUS)	2 NOV 2019
WJ	47.58	23.14	CHALMERS Kyle	AUS	Rio de Janeiro (BRA)	10 AUG 2016

Number of entries: 67

MOROZOV Vladimir LEWIS Clyde SZABO Szebasztian GRAHAM Alexander	RUS AUS HUN AUS	16 JUN 1992 25 SEP 1997		
SZABO Szebasztian GRAHAM Alexander	AUS HUN			47.88
GRAHAM Alexander				48.45
- · · · · · · · · · · · · · · · · · · ·	AUS	11 MAR 1996		48.45
DUTO Leave		28 APR 1995		48.75
PUTS Jesse	NED	1 AUG 1994		49.05
le CLOS Chad	RSA	12 APR 1992		49.25
HOCKIN Benjamin	PAR	27 SEP 1986		49.33
MATSUI Kosuke	JPN	28 MAR 1994		49.40
MACHEKIN Artsiom	BLR	20 JAN 1991		49.57
LOBANOVSKIJ Maxim	HUN	18 JAN 1996		49.81
SANTANA Matheus	BRA	2 APR 1996		49.89
HERTZ Joshua	AUS	12 MAR 1996		50.23
ERASMUS Douglas	RSA	4 APR 1990		50.31
STOKOWSKI Kacper	POL	6 JAN 1999		50.46
ABDULRAZZAQ Waleed	KUW	27 MAR 1998		50.63
KHADE Virdhawal	IND	29 AUG 1991		50.68
LIM Keith Kit Sern	MAS	30 NOV 1997		50.68
ROBERTS Wesley Tikiariki	COK	24 JUN 1997		51.21
GHAREHHASSANLOO Benyamin	IRI	23 JUN 1999		51.37
YAVARI FOROUSHANI Alireza	IRI	4 MAY 2000		51.41
CHAN Jie	MAS	24 DEC 1995		51.65
PRABHU Viraj Ashish	IND	16 MAY 1998		52.11
FOLDHAZI David	HUN	6 JAN 1995		52.13
BOOTH Shaye	AUS	8 DEC 2000		52.42
ANG Erasmus	SGP	12 NOV 2000		52.78
ZHALAYEV Musa	TKM	15 MAY 2003		53.33
WOJDAK Wojciech	POL	13 MAR 1996		54.13
NIKLES Christian	BRU	26 DEC 1997		55.33
MARVAROV Mirjavohir	CLB	14 JUN 2002		56.50
NATALI Emanuele	CLB	28 JUN 2003		57.01
STERLING Evan	CLB	10 DEC 2004		57.50
BAKR Ali Ahmed	CLB	19 JUL 2006		58.00
COOREMAN Lars	CLB	25 MAR 2004		58.02
SAKR Youssef	CLB	11 MAY 2004		59.13
SMITH John	CLB	25 OCT 1996		59.23
HAMPEL Tobias	CLB	13 SEP 2003		59.62
SAMARA Ahmad	QAT	17 NOV 2002		1:00.70
AWAD Abdelrahman	CLB	29 OCT 2005		1:01.14
GAMALELDIN Yousef	CLB	15 DEC 2004		1:01.23
AFIFI Ali	CLB	27 DEC 2003		1:01.50

















Men's 100m Freestyle 100 m nage libre - hommes

Entry List by Event

As of TUE 5 NOV 2019

Event Number 19

Number of entries: 67

Name	NAT Code	Date of Birth	Location of Performance	Date of Performance	Entry Time
KHALIL Abdulrahman	CLB	17 SEP 2004			1:01.80
EL-HALAFAWY Hisham	CLB	25 NOV 2004			1:02.00
NAHALI Youssef	CLB	5 MAR 2005			1:02.00
ABOUELLATTA Mohamed	CLB	23 AUG 2004			1:02.16
KIS Daniel	CLB	16 JUL 2002			1:02.20
BERENDT Michael	CLB	28 MAY 2002			1:02.80
DARWISH Khalid	CLB	11 JAN 2002			1:03.00
DAHAB Islam	CLB	9 MAR 2004			1:03.22
EL FEKI Abdelrahman	CLB	18 APR 2005			1:03.22
FRANCESCHI Simone	CLB	4 SEP 2005			1:03.49
AL-NUAIMI Ali Abdulla A A	QAT	26 MAR 2006			1:06.55
AL-KHANJI Mohammed Ali H R	QAT	15 JUL 2005			1:06.63
ABOUELELA Youssef	QAT	19 JAN 2005			
AL BAWWAB Yazan	PLE	30 OCT 1999			
ANDREW Michael	USA	18 APR 1999			
ASSI Sasha	LBN	11 MAR 2000			
DAVIS Matthew	AUS	6 APR 1996			
F A S ALDAWAIHI Abdulrazaq	KUW	17 JAN 2000			
GORSHKOV Valentin	TKM	14 FEB 1997			
JIMMIE Clayton	RSA	10 JUL 1995			
JORAYEV Agajan	TKM	31 JUL 1999			
KHEDDACHE Nour Eddine	QAT	17 AUG 2004			
LI Xubin	MAC	15 JAN 2004			
LINHARES PEREIRA Andre	BRA	7 DEC 1993			
OJEIL Peter	LBN	10 JAN 2003			
SKIERKA Jakub	POL	4 OCT 1998			
WOODWARD Bradley	AUS	5 JUL 1998			

Legend:					
WC	World Cup Record	WJ	World Junior Record	WR	World Record

Official Timekeeping by Omega





















DOHA (QAT) 2019

Women's 100m Breaststroke 100 m brasse - femmes

Entry List by Event

As of TUE 5 NOV 2019

Event Number 20

	Record	Split	Name	NAT Code	Location	Date
WR	1:04.13	29.80	KING Lilly	USA	Budapest (HUN)	25 JUL 2017
wc	1:05.93	30.55	ATKINSON Alia	JAM	Dubai (UAE)	6 NOV 2015
WJ	1:05.39	30.48	MEILUTYTE Ruta	LTU	Nanjing (CHN)	20 AUG 2014

Number of entries: 17

Name	NAT Code	Date of Birth	Location of Performance	Date of Performance	Entry Time
SIMONOVA Vitalina	RUS	18 SEP 1992			1:07.56
CONCEICAO Jhennifer	BRA	13 JUN 1997			1:07.64
BEKESI Eszter	HUN	19 JAN 2002			1:08.34
HALLMANN Weronika	POL	20 JUL 2000			1:08.75
HOSSZU Katinka	HUN	3 MAY 1989			1:09.33
GUTTMANN Elena	AUT	31 OCT 2001			1:09.61
KURDI Zsofia Petra	HUN	12 APR 2001			1:10.51
HUNG Chieh-Yu	TPE	17 JUL 2000			1:12.26
SEMYONOVA Darya	TKM	28 MAY 2002			1:16.73
HAMPEL Pia	CLB	25 JAN 2002			1:19.42
BARON Jordan	CLB	9 MAR 2003			1:21.35
DELA CRUZ Thanya Angelyn Cacho	PHI	1 FEB 2003			
JARJOUR Christina	LBN	4 MAR 2003			
NADER Alexa	LBN	1 NOV 2001			
QUINN Jessie Mary	AUS	18 AUG 1993			
RODGERS Joy Serdan	PHI	3 APR 1996			
van BREUGEL Cassandra	AUS	28 MAR 1994			

Legend:					
wc	World Cup Record	WJ	World Junior Record	WR	World Record

Official Timekeeping by Omega













Page 1/1







DOHA (QAT) 2019

Men's 200m Butterfly 200 m papillon - hommes

Entry List by Event

As of TUE 5 NOV 2019

Event Number 21

	Record		Splits		Name	NAT Code	Location	Date
WR	1:50.73	24.66	52.88	1:21.57	MILAK Kristof	HUN	Gwangju (KOR)	24 JUL 2019
wc	1:54.18	25.26	54.38	1:24.33	le CLOS Chad	RSA	Chartres (FRA)	15 AUG 2015
WJ	1:53.79	24.69	53.24	1:22.71	MILAK Kristof	HUN	Netanya (ISR)	30 JUN 2017

Number of entries: 26

Name	NAT Code	Date of Birth	Location of Performance	Date of Performance	Entry Time
le CLOS Chad	RSA	12 APR 1992			1:54.15
POPRAWA Michal	POL	2 NOV 1994			1:56.16
SHEMBEREV Maksym	AZE	25 SEP 1993			1:56.21
LUNAK Sebastian	CZE	12 JAN 2002			1:58.20
VERRASZTO David	HUN	22 AUG 1988			1:58.70
GSCHWENTNER Xaver	AUT	26 AUG 1999			1:58.96
STABER Patrick	AUT	2 JUN 1996			1:58.96
GONCHE Matheus	BRA	5 JAN 1999			2:00.59
MAJERSKI Jakub	POL	18 AUG 2000			2:00.70
TIAA Faang der	MAS	25 APR 1997			2:00.77
MARGEVICIUS Deividas	LTU	26 APR 1995			2:00.89
MARKS Edward	AUS	7 JUN 1996			2:02.04
VALIZADE Ramil	AZE	16 FEB 2004			2:02.63
SYOUD Jaouad	ALG	17 SEP 1999			2:03.31
TSURKIN Yauhen	BLR	9 DEC 1990			2:04.84
SWEENEY Ayrton	RSA	11 MAY 1993			2:07.08
BARRETO Miguel	PHI	13 SEP 2003			2:09.49
SATES Matthew	RSA	28 JUL 2003			2:10.48
LIN Sizhuang	MAC	29 MAR 1999			2:11.16
ELHAMAYDA Tameea	QAT	12 SEP 2006			2:18.55
HUSSAIN Mohammed Fahad M I	QAT	1 MAY 2004			2:21.88
GIRARD Matthyas	CLB	12 AUG 2003			2:26.43
ALKHALDI Abdulla	QAT	10 NOV 2006			
DJAKOVIC Antonio	SUI	8 OCT 2002			
HEINTZ Philip	GER	21 FEB 1991			
TAN Luke Yu Yang	SGP	5 JUN 2002			

Legend:					
wc	World Cup Record	WJ	World Junior Record	WR	World Record

Official Timekeeping by Omega













FINA Swimming World Cup 2019 Doha (QAT) November 7 - 9



Mixed 4x100m Freestyle

Entry List by Event

As of TUE 5 NOV 2019

Event Number 22

	Record		Splits		NAT (Relay)	Location	Date
WR	3:19.40	47.34	1:34.68	2:27.40	USA - United States of America	Gwangju (KOR)	27 JUL 2019
wc	3:24.89	48.89	1:38.34	2:32.63	AUS - Australia	Tokyo (JPN)	3 AUG 2019
WJ	3:25.92	49.66	1:37.91	2:32.09	USA - United States of America	Budapest (HUN)	22 AUG 2019

Number of entries: 4

NAT	Entry Time
POL - Poland	3:27.63
SGP - Singapore	3:27.75
TPE - Chinese Taipei	3:41.10
LBN - Lebanon	

Legend:

wc World Cup Record WJ World Junior Record WRWorld Record

















DOHA (QAT) 2019

November 7 - 9

Men's 400m Individual Medley 400 m quatre nages individuel - hommes

Entry List by Event

As of TUE 5 NOV 2019

Event Number 23

	Record		Splits		Name	NAT Code	Location	Date
WR	4:03.84	54.92	1:56.49	3:07.05	PHELPS Michael	USA	Beijing (CHN)	10 AUG 2008
wc	4:11.41	55.65	2:00.31	3:11.48	SETO Daiya	JPN	Tokyo (JPN)	4 AUG 2019
WJ	4:11.93	57.49	2:01.54	3:12.12	PAPASTAMOS Apostolos	GRE	Budapest (HUN)	24 AUG 2019

Number of entries: 21

Name	NAT Code	Date of Birth	Location of Performance	Date of Performance	Entry Time
VERRASZTO David	HUN	22 AUG 1988			4:10.65
SHEMBEREV Maksym	AZE	25 SEP 1993			4:13.61
HEINTZ Philip	GER	21 FEB 1991			4:14.27
GYURTA Gergely	HUN	12 SEP 1991			4:14.79
HOLLO Balazs	HUN	10 FEB 1999			4:15.69
SZWEDZKI Dawid	POL	18 APR 1994			4:16.15
STABER Patrick	AUT	2 JUN 1996			4:17.12
SWEENEY Ayrton	RSA	11 MAY 1993			4:17.67
BUJAK Dominik	POL	27 APR 1999			4:19.42
SYOUD Jaouad	ALG	17 SEP 1999			4:24.21
TIAA Faang der	MAS	25 APR 1997			4:33.01
MATEOS Matheo	PAR	10 NOV 2000			4:36.57
MAHMOUD Mohamed	QAT	16 NOV 2003			5:04.08
ABOUELELA Omar Ashraf A H	QAT	19 JAN 2005			5:16.34
GIRARD Matthyas	CLB	12 AUG 2003			5:18.36
LALA Abdelkamil	CLB	22 JUL 1996			5:30.00
BIBBY Luke Nicholas	AUS	4 JUL 1995			
DJAKOVIC Antonio	SUI	8 OCT 2002			
GEORGEVITS Matt	AUS	9 FEB 1996			
SATES Matthew	RSA	28 JUL 2003			
VALIZADE Ramil	AZE	16 FEB 2004			

- 1	.ea	Δľ	าฝ	•
-	.ey	C.	Iu	•
	_			

wc World Cup Record WJ World Junior Record WR World Record

















DOHA (QAT) 2019

Women's 800m Freestyle 800 m nage libre - femmes

Entry List by Event

As of TUE 5 NOV 2019

Event Number 24

	Record		Splits		Name	NAT Code	Location	Date
WR	8:04.79	57.98	1:59.42	4:01.98	LEDECKY Katie	USA	Rio de Janeiro (BRA)	12 AUG 2016
wc	8:22.24	1:00.67	2:03.00	4:09.44	MELVERTON Kiah	AUS	Tokyo (JPN)	4 AUG 2019
WJ	8:11.00	59.44	2:01.48	4:05.70	LEDECKY Katie	USA	Shenandoah (USA)	19 JUN 2014

Number of entries: 12

Name	NAT Code	Date of Birth	Location of Performance	Date of Performance	Entry Time
ODER Tjasa	SLO	22 JUN 1994			8:30.18
MORIYAMA Yukimi	JPN	9 AUG 1996			8:32.40
HINES Phoebe	AUS	31 AUG 1998			8:35.49
KAHLER Marlene	AUT	15 MAY 2001			8:36.57
JAKABOS Zsuzsanna	HUN	3 APR 1989			8:50.81
SIMONOVA Vitalina	RUS	18 SEP 1992			9:01.22
SZILAGYI Liliana	HUN	19 NOV 1996			9:42.30
AOUN Rafqa	LBN	30 JUN 2003			
GAMEZ MATOS Elisbet	CUB	17 JAN 1997			
SHERIDAN Mikkayla	AUS	20 JAN 1995			
TABBARA Marya	LBN	8 JUL 2002			
ZHAO Yutong	CHN	18 FEB 2005			

Legend:					
wc	World Cup Record	WJ	World Junior Record	WR	World Record



















DOHA (QAT) 2019

Women's 100m Butterfly 100 m papillon - femmes

Entry List by Event

As of TUE 5 NOV 2019

Event Number 25

	Record	Split	Name	NAT Code	Location	Date
WR	55.48	26.01	SJOESTROEM Sarah	SWE	Rio de Janeiro (BRA)	7 AUG 2016
wc	56.46	26.24	SJOESTROEM Sarah	SWE	Doha (QAT)	15 SEP 2018
WJ	56.46	26.37	OLEKSIAK Penny	CAN	Rio de Janeiro (BRA)	7 AUG 2016

Number of entries: 20

Name	NAT Code	Date of Birth	Location of Performance	Date of Performance	Entry Time
HOSSZU Katinka	HUN	3 MAY 1989			57.80
OTTESEN Jeanette	DEN	30 DEC 1987			58.34
JAKABOS Zsuzsanna	HUN	3 APR 1989			58.39
SZILAGYI Liliana	HUN	19 NOV 1996			58.53
TOURETSKI Alexandra	SUI	20 SEP 1994			59.17
KUKLA Yolane	AUS	29 SEP 1995			59.59
VERRASZTO Evelin	HUN	17 JUL 1989			59.64
UGOLKOVA Maria	SUI	18 JUL 1989			59.95
SHERIDAN Mikkayla	AUS	20 JAN 1995			1:00.00
HUFNAGL Claudia	AUT	20 MAY 1996			1:00.58
SHEIKHALIZADEHKHANGHAH Mariam	AZE	18 JUL 2004			1:00.95
ALKHALDI Jasmine	PHI	20 JUN 1993			1:01.62
CHAN Marina	SGP	24 DEC 1997			1:02.20
SIMONOVA Vitalina	RUS	18 SEP 1992			1:04.29
GIRARD Kiara	CLB	30 JUL 2005			1:13.56
ABOU NAFEH Faye	LBN	2 MAR 2003			
CAVALCANTE de SOUZA Priscila Crist.	BRA	2 JUL 1994			
CHEN Szu-An	TPE	20 OCT 2000			
JARJOUR Christina	LBN	4 MAR 2003			
LIU Pei-Yin	TPE	28 AUG 2002			

Legend:					
wc	World Cup Record	WJ	World Junior Record	WR	World Record

Official Timekeeping by Omega



















DOHA (QAT) 2019

Men's 50m Butterfly

Entry List by Event

As of TUE 5 NOV 2019

Event Number 26

	Record	Name	NAT Code	Location	Date
WR	22.27	GOVOROV Andrii	UKR	Rome (ITA)	1 JUL 2018
wc	22.82	GOVOROV Andrii	UKR	Doha (QAT)	15 SEP 2018
WJ	23.22	ANDREW Michael	USA	Indianapolis (USA)	27 AUG 2017

Number of entries: 64

Name	NAT Code	Date of Birth	Location of Performance	Date of Performance	Entry Time
ANDREW Michael	USA	18 APR 1999			22.80
SZABO Szebasztian	HUN	11 MAR 1996			22.90
TSURKIN Yauhen	BLR	9 DEC 1990			23.52
PUTS Jesse	NED	1 AUG 1994			23.62
POYTAKIVI Riku	FIN	1 MAY 1993			23.66
CHUDY Michal	POL	21 JUN 1997			23.81
SANTANA Matheus	BRA	2 APR 1996			23.87
HOCKIN Benjamin	PAR	27 SEP 1986			23.90
MATSUI Kosuke	JPN	28 MAR 1994			23.93
MARGEVICIUS Deividas	LTU	26 APR 1995			23.99
ERASMUS Douglas	RSA	4 APR 1990			24.05
KHADE Virdhawal	IND	29 AUG 1991			24.09
SCHWINGENSCHLOGL Fabian	GER	15 AUG 1991			24.11
MACHEKIN Artsiom	BLR	20 JAN 1991			24.16
GONCHE Matheus	BRA	5 JAN 1999			24.20
MARKS Edward	AUS	7 JUN 1996			24.21
MAJERSKI Jakub	POL	18 AUG 2000			24.28
POPRAWA Michal	POL	2 NOV 1994			24.31
VARAKIN Alexandr	KAZ	17 FEB 1996			24.37
LOBANOVSKIJ Maxim	HUN	18 JAN 1996			24.40
CHU Chen-Ping	TPE	23 OCT 1995			24.42
CHAN Jie	MAS	24 DEC 1995			24.50
ABDULRAZZAQ Waleed	KUW	27 MAR 1998			24.58
ANSARI Mehdi	IRI	29 OCT 1994			24.77
QALI Abbas	KUW	11 OCT 1992			24.86
SUNAMA Keita	JPN	8 MAY 1995			25.08
BIBBY Luke Nicholas	AUS	4 JUL 1995			25.19
YAVARI FOROUSHANI Alireza	IRI	4 MAY 2000			25.52
PRABHU Viraj Ashish	IND	16 MAY 1998			25.67
ATEF Mostafa	CLB	25 OCT 1996			26.00
ANDRES Jehan	CLB	27 AUG 2003			26.70
PANACKAL Rohit	CLB	4 MAY 2002			26.90
STERLING Evan	CLB	10 DEC 2004			28.00
UNGER Daniel	CLB	10 OCT 2001			28.01
OJEIL Peter	LBN	10 JAN 2003			28.49
DARWISH Khalid	CLB	11 JAN 2002			29.00
ZAKI Moustafa	CLB	27 OCT 2003			29.00
ABDELRAHIM Mouadh Al Asaad	CLB	2 MAR 2003			30.00
BAKR Ali Ahmed	CLB	19 JUL 2006			30.00
M AHMED Abdelaziz	SUD	12 OCT 1994			30.18
	Off	ficial Timekeepin	g by Omega		






















Men's 50m Butterfly

Entry List by Event

As of TUE 5 NOV 2019

Event Number 26

Number of entries: 64

Name	NAT Code	Date of Birth	Location of Performance	Date of Performance	Entry Time
KHALFAN Ahmed	CLB	24 NOV 2003			30.36
HAMPEL Tobias	CLB	13 SEP 2003			30.37
DANGI Yashraj	CLB	31 MAR 2005			30.50
CONTRERAS Andre	CLB	18 OCT 2005			31.00
HUSSEIN Amro Ahmed	CLB	21 JUN 2005			31.00
ABOUELLATTA Mohamed	CLB	23 AUG 2004			31.11
ABOUELLATTA Yassin	CLB	30 APR 2007			31.11
EHAB Zyad	CLB	15 JUL 2005			31.11
HOSSAM ELDIN Hamza	CLB	24 AUG 2005			31.11
MOUSTAFA Omar	CLB	19 MAR 2007			31.11
RAWI Mohamed	CLB	30 JUL 2006			31.11
ABDELHAMID Ahmed Samer	CLB	5 MAY 2004			31.80
KHEDDACHE Nour Eddine	QAT	17 AUG 2004			32.32
AL-KHANJI Mohammed Ali H R	QAT	15 JUL 2005			33.88
AL BAWWAB Yazan	PLE	30 OCT 1999			
AL-NEHMI Yousef Mohammed Yahya	YEM	9 AUG 1992			
F A S ALDAWAIHI Abdulrazaq	KUW	17 JAN 2000			
GANDYMOV Batyr	TKM	29 JUN 2003			
GORSHKOV Valentin	TKM	14 FEB 1997			
GRAHAM Alexander	AUS	28 APR 1995			
JIMMIE Clayton	RSA	10 JUL 1995			
JORAYEV Agajan	TKM	31 JUL 1999			
LI Xubin	MAC	15 JAN 2004			
SOBH Rayan	LBN	22 JUN 2001			

Legend:					
/C	World Cup Record	WJ	World Junior Record	WR	World Record





















DOHA (QAT) 2019

Women's 200m Backstroke 200 m dos - femmes

Entry List by Event

As of TUE 5 NOV 2019

Event Number 27

	Record		Splits		Name	NAT Code	Location	Date
WR	2:03.35	29.06	1:00.37	1:31.84	SMITH Regan	USA	Gwangju (KOR)	26 JUL 2019
wc	2:06.94	30.11	1:03.10	1:36.05	SEEBOHM Emily	AUS	Dubai (UAE)	6 NOV 2015
WJ	2:03.35	29.06	1:00.37	1:31.84	SMITH Regan	USA	Gwangju (KOR)	26 JUL 2019

Number of entries: 15

Name	NAT Code	Date of Birth	Location of Performance	Date of Performance	Entry Time
McKEOWN Kaylee	AUS	12 JUL 2001			2:06.26
HOSSZU Katinka	HUN	3 MAY 1989			2:06.94
SEEBOHM Emily	AUS	5 JUN 1992			2:07.12
GRABOWSKI Lena	AUT	10 SEP 2002			2:10.06
SHERIDAN Mikkayla	AUS	20 JAN 1995			2:10.59
HERASIMOWICZ Zuzanna	POL	7 JUL 2002			2:11.38
JAKABOS Zsuzsanna	HUN	3 APR 1989			2:14.12
REZVANTSEVA Anastassiya	KAZ	12 APR 2002			2:17.11
QUINN Jessie Mary	AUS	18 AUG 1993			2:21.62
WANG Wan-Chen	TPE	5 OCT 2004			2:25.42
BAILEY Meg	AUS	3 OCT 1996			
HUFNAGL Claudia	AUT	20 MAY 1996			
LIU Yiwen	CHN	16 AUG 2004			
SIMONOVA Vitalina	RUS	18 SEP 1992			
WANG Jiayin	CHN	3 JAN 2007			

Legend:	:				
WC	World Cup Record	WJ	World Junior Record	WR	World Record

Official Timekeeping by Omega

•

of oreated by C





















DOHA (QAT) 2019

Men's 100m Backstroke 100 m dos - hommes

Entry List by Event

As of TUE 5 NOV 2019

Event Number 28

	Record	Split	Name	NAT Code	Location	Date
WR	51.85	25.13	MURPHY Ryan	USA	Rio de Janeiro (BRA)	13 AUG 2016
wc	52.11	25.24	LARKIN Mitchell	AUS	Dubai (UAE)	6 NOV 2015
WJ	52.53	25.53	KOLESNIKOV Kliment	RUS	Glasgow (GBR)	6 AUG 2018

Number of entries: 22

Name	NAT Code	Date of Birth	Location of Performance	Date of Performance	Entry Time
ANDREW Michael	USA	18 APR 1999			53.40
TSMYH Mikita	BLR	15 APR 1997			53.81
WOODWARD Bradley	AUS	5 JUL 1998			54.34
SUNAMA Keita	JPN	8 MAY 1995			54.91
ARDJOUNE Abdellah	ALG	21 FEB 2001			55.02
STOKOWSKI Kacper	POL	6 JAN 1999			55.08
ATAYEV Merdan	TKM	8 MAY 1995			55.34
HOCKIN BRUSQUETTI Charles	PAR	4 NOV 1989			55.53
SKIERKA Jakub	POL	4 OCT 1998			55.60
GRAHAM Alexander	AUS	28 APR 1995			55.93
BOOTH Shaye	AUS	8 DEC 2000			56.17
FOLDHAZI David	HUN	6 JAN 1995			57.39
STERLING Evan	CLB	10 DEC 2004			1:05.00
NATALI Emanuele	CLB	28 JUN 2003			1:06.80
KHALIL Abdulrahman	CLB	17 SEP 2004			1:09.50
COOREMAN Lars	CLB	25 MAR 2004			1:10.02
ESPARES Reece	CLB	20 DEC 2002			1:14.01
DAHAB Islam	CLB	9 MAR 2004			1:15.96
ABOUELELA Youssef	QAT	19 JAN 2005			
ELHAMAYDA Tameea	QAT	12 SEP 2006			
GEORGEVITS Matt	AUS	9 FEB 1996			
NIKLES Christian	BRU	26 DEC 1997			

Legend:					
/C	World Cup Record	WJ	World Junior Record	WR	World Record





















Fina SWIMMING WORLD CUP

DOHA (QAT) 2019

November 7 - 9

Women's 50m Breaststroke

Entry List by Event

As of TUE 5 NOV 2019

Event Number 29

	Record	Name	NAT Code	Location	Date
WR	29.40	KING Lilly	USA	Budapest (HUN)	30 JUL 2017
wc	30.26	ATKINSON Alia	JAM	Dubai (UAE)	7 NOV 2015
WJ	29.86	MEILUTYTE Ruta	LTU	Dubai (UAE)	26 AUG 2013

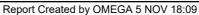
Number of entries: 16

Name	NAT Code	Date of Birth	Location of Performance	Date of Performance	Entry Time
CONCEICAO Jhennifer	BRA	13 JUN 1997			30.42
HALLMANN Weronika	POL	20 JUL 2000			31.49
SEEBOHM Emily	AUS	5 JUN 1992			31.62
KURDI Zsofia Petra	HUN	12 APR 2001			31.92
SIMONOVA Vitalina	RUS	18 SEP 1992			32.01
GUTTMANN Elena	AUT	31 OCT 2001			32.11
BEKESI Eszter	HUN	19 JAN 2002			32.17
HUNG Chieh-Yu	TPE	17 JUL 2000			32.87
QUINN Jessie Mary	AUS	18 AUG 1993			34.66
SEMYONOVA Darya	TKM	28 MAY 2002			35.33
LITTLEJOHN Juliusa	CLB	7 FEB 2005			36.00
DELA CRUZ Thanya Angelyn Cacho	PHI	1 FEB 2003			
JARJOUR Christina	LBN	4 MAR 2003			
NADER Alexa	LBN	1 NOV 2001			
RODGERS Joy Serdan	PHI	3 APR 1996			
van BREUGEL Cassandra	AUS	28 MAR 1994			

Legend:					
/C	World Cup Record	WJ	World Junior Record	WR	World Record

Official Timekeeping by Omega

SWMW50MBR----__32C1 2.0

















DOHA (QAT) 2019

November 7 - 9

Men's 200m Breaststroke 200 m brasse - hommes

Entry List by Event

As of TUE 5 NOV 2019

Event Number 30

	Record		Splits		Name	NAT Code	Location	Date
WR	2:06.12	29.73	1:02.22	1:34.23	CHUPKOV Anton	RUS	Gwangju (KOR)	26 JUL 2019
wc	2:07.59	29.98	1:03.11	1:35.36	CHUPKOV Anton	RUS	Kazan (RUS)	9 SEP 2018
WJ	2:09.39	29.58	1:02.58	1:35.92	QIN Haiyang	CHN	Budapest (HUN)	27 JUL 2017

Number of entries: 26

Name	NAT Code	Date of Birth	Location of Performance	Date of Performance	Entry Time
CHUPKOV Anton	RUS	22 FEB 1997			2:06.12
KOSEKI Yasuhiro	JPN	14 MAR 1992			2:07.81
KAMMINGA Arno	NED	22 OCT 1995			2:08.48
SIDLAUSKAS Andrius	LTU	6 APR 1997			2:09.71
CAVE Daniel	AUS	9 FEB 1999			2:10.17
ROGUSKI Bart Omiej	POL	13 MAY 1993			2:11.32
BAYER Valentin	AUT	8 DEC 1999			2:11.73
ROTHBAUER Christopher	AUT	29 JAN 1998			2:11.82
WILLIAMSON Sam	AUS	19 DEC 1997			2:13.09
SWEENEY Ayrton	RSA	11 MAY 1993			2:14.04
VERRASZTO David	HUN	22 AUG 1988			2:14.44
CAI Bing Rong	TPE	17 DEC 1996			2:14.48
PACKARD Jake	AUS	20 JUN 1994			2:15.08
LIMA Felipe	BRA	5 APR 1985			2:15.49
SATES Matthew	RSA	28 JUL 2003			2:19.26
TIROL Rian Marco Adiong	PHI	3 FEB 2001			2:24.98
AL-OBAIDLY Abdulaziz	QAT	28 SEP 2001			2:25.71
EL-HALAFAWY Hisham	CLB	25 NOV 2004			2:28.00
MOHAMED Abdelrahman	QAT	15 SEP 2001			2:31.22
MARVAROV Mirjavohir	CLB	14 JUN 2002			2:34.00
AHMAD Muhammad	BRU	23 FEB 1998			
ALKHALDI Abdulla	QAT	10 NOV 2006			
BIBBY Luke Nicholas	AUS	4 JUL 1995			
DALOUL Walid	QAT	14 JAN 1998			
SALAH Kareem Salama A	QAT	25 APR 2005			
SAPAROV Berdyguly	TKM	2 JAN 2001			

Legend:					
/C	World Cup Record	WJ	World Junior Record	WR	World Record

Official Timekeeping by Omega

















DOHA (QAT) 2019

Women's 100m Freestyle 100 m nage libre - femmes

Entry List by Event

As of TUE 5 NOV 2019

Event Number 31

	Record	Split	Name	NAT Code	Location	Date
WR	51.71	24.83	SJOESTROEM Sarah	SWE	Budapest (HUN)	23 JUL 2017
WC	52.34	25.29	CAMPBELL Cate	AUS	Jinan (CHN)	10 AUG 2019
WJ	52.70	25.70	OLEKSIAK Penny	CAN	Rio de Janeiro (BRA)	11 AUG 2016

Number of entries: 35

Name	NAT Code	Date of Birth	Location of Performance	Date of Performance	Entry Time
CAMPBELL Cate	AUS	20 MAY 1992			52.03
CAMPBELL Bronte	AUS	14 MAY 1994			52.84
COLEMAN Michelle	SWE	31 OCT 1993			53.35
MEDEIROS Etiene	BRA	24 MAY 1991			54.48
TOUSSAINT Kira	NED	22 MAY 1994			55.12
FAIN Katja	SLO	31 AUG 2001			55.27
KUKLA Yolane	AUS	29 SEP 1995			55.39
KOLAROVA Anna	CZE	17 APR 1997			55.64
KURDI Zsofia Petra	HUN	12 APR 2001			55.64
VERRASZTO Evelin	HUN	17 JUL 1989			55.76
SHERIDAN Mikkayla	AUS	20 JAN 1995			55.80
CHELIUS Emma	RSA	2 AUG 1996			55.86
ALKHALDI Jasmine	PHI	20 JUN 1993			56.29
LIM Xiang Qi Amanda	SGP	8 JAN 1993			56.48
GANGL Nina	AUT	4 DEC 2003			56.54
OPATRIL Lena	AUT	7 JUN 1999			56.68
TOURETSKI Alexandra	SUI	20 SEP 1994			56.75
CAVALCANTE de SOUZA Priscila Crist.	BRA	2 JUL 1994			56.98
KAHLER Marlene	AUT	15 MAY 2001			57.21
CHAN Marina	SGP	24 DEC 1997			57.74
SIMONOVA Vitalina	RUS	18 SEP 1992			58.00
NAZAROVA Diana	KAZ	2 JUN 2000			58.69
LEE Yen-Ni	TPE	18 MAR 1996			58.92
SZILAGYI Liliana	HUN	19 NOV 1996			59.04
JONES Isabella Gracey	CLB	19 MAY 2005			1:00.30
GILFORD Maisie	CLB	9 SEP 2003			1:00.45
HINES Phoebe	AUS	31 AUG 1998			1:00.88
BHATT Rujuta Deepan	IND	9 MAR 1996			1:01.75
BANAS Samantha	CLB	17 JUL 2005			1:03.00
HUANG Mei-Chien	TPE	13 JUN 1998			
LIU Pei-Yin	TPE	28 AUG 2002			
MAALOUF Rea	LBN	22 MAR 2002			
MORGINSHTERN Anastasiya	TKM	29 OCT 2005			
TABBARA Marya	LBN	8 JUL 2002			
VERSIANI FERREIRA Lorrane Cristina	BRA	17 MAR 1993			

Le	g	е	n	d	:

wc World Cup Record WJ World Junior Record WR World Record

Official Timekeeping by Omega





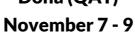














DOHA (QAT) 2019

Men's 200m Freestyle 200 m nage libre - hommes

Entry List by Event

As of TUE 5 NOV 2019

Event Number 32

	Record		Splits		Name	NAT Code	Location	Date
WR	1:42.00	24.23	50.12	1:16.30	BIEDERMANN Paul	GER	Rome (ITA)	28 JUL 2009
wc	1:44.38	24.55	50.99	1:18.09	RAPSYS Danas	LTU	Singapore (SGP)	17 AUG 2019
WJ	1:46.40	25.23	52.55	1:19.58	GIREV Ivan	RUS	Indianapolis (USA)	24 AUG 2017

Number of entries: 37

Name	NAT Code	Date of Birth	Location of Performance	Date of Performance	Entry Time
RAPSYS Danas	LTU	21 MAY 1995			1:44.38
LEWIS Clyde	AUS	25 SEP 1997			1:44.90
GRAHAM Alexander	AUS	28 APR 1995			1:46.14
DJAKOVIC Antonio	SUI	8 OCT 2002			1:47.26
STOKOWSKI Kacper	POL	6 JAN 1999			1:48.90
HOLLO Balazs	HUN	10 FEB 1999			1:49.55
ROBERTS Wesley Tikiariki	COK	24 JUN 1997			1:49.56
HERTZ Joshua	AUS	12 MAR 1996			1:49.63
ZABOROWSKI Filip	POL	25 JUL 1994			1:49.65
WOJDAK Wojciech	POL	13 MAR 1996			1:50.58
WOODWARD Bradley	AUS	5 JUL 1998			1:51.67
YAVARI FOROUSHANI Alireza	IRI	4 MAY 2000			1:51.93
VERRASZTO David	HUN	22 AUG 1988			1:53.12
SWEENEY Ayrton	RSA	11 MAY 1993			1:53.15
LIM Keith Kit Sern	MAS	30 NOV 1997			1:53.67
ANG Erasmus	SGP	12 NOV 2000			1:54.07
GSCHWENTNER Xaver	AUT	26 AUG 1999			1:54.28
MAJERSKI Jakub	POL	18 AUG 2000			1:54.39
BARRETO Miguel	PHI	13 SEP 2003			1:54.47
TAN Luke Yu Yang	SGP	5 JUN 2002			1:54.80
SYOUD Jaouad	ALG	17 SEP 1999			1:55.63
FOLDHAZI David	HUN	6 JAN 1995			1:57.89
STERLING Evan	CLB	10 DEC 2004			2:04.00
HUSSAIN Mohammed Fahad M I	QAT	1 MAY 2004			2:08.17
SAMARA Ahmad	QAT	17 NOV 2002			2:11.12
HAMPEL Tobias	CLB	13 SEP 2003			2:11.51
AL-NUAIMI Ali Abdulla A A	QAT	26 MAR 2006			2:26.59
ASSI Sasha	LBN	11 MAR 2000			
DALOUL Walid	QAT	14 JAN 1998			
DAVIS Matthew	AUS	6 APR 1996			
GONCHE Matheus	BRA	5 JAN 1999			
HEINTZ Philip	GER	21 FEB 1991			
KHADE Virdhawal	IND	29 AUG 1991			
LINHARES PEREIRA Andre	BRA	7 DEC 1993			
MAHMOUD Mohamed	QAT	16 NOV 2003			
SKIERKA Jakub	POL	4 OCT 1998			
STABER Patrick	AUT	2 JUN 1996			

Official Timekeeping by Omega

WR



World Junior Record







*** QNB**

World Record





World Cup Record

wc

WJ



FINA Swimming World Cup 2019 Doha (QAT) November 7 - 9



DOHA (QAT) 2019

Men's 200m Freestyle 200 m nage libre - hommes

Entry List by Event

As of TUE 5 NOV 2019

Event Number 32

Number of entries: 37

Name	Nama	NAT	Date of Birth	Location of	Date of	Entry
	Name	Code	Date of Birth	Performance	Performance	Time















DOHA (QAT) 2019

November 7 - 9

Women's 200m Individual Medley 200 m quatre nages individuel - femmes

Entry List by Event

As of TUE 5 NOV 2019

Event Number 33

	Record		Splits		Name	NAT Code	Location	Date
WR	2:06.12	27.30	58.94	1:35.64	HOSSZU Katinka	HUN	Kazan (RUS)	3 AUG 2015
wc	2:08.15	28.18	1:01.45	1:38.32	HOSSZU Katinka	HUN	Singapore (SGP)	17 AUG 2019
WJ	2:09.98				IKEE Rikako	JPN	Tokyo (JPN)	29 JAN 2017

Number of entries: 19

Name	NAT Code	Date of Birth	Location of Performance	Date of Performance	Entry Time
HOSSZU Katinka	HUN	3 MAY 1989			2:07.02
KIM Seoyeong	KOR	17 MAR 1994			2:08.34
McKEOWN Kaylee	AUS	12 JUL 2001			2:09.94
UGOLKOVA Maria	SUI	18 JUL 1989			2:10.72
JAKABOS Zsuzsanna	HUN	3 APR 1989			2:12.75
VERRASZTO Evelin	HUN	17 JUL 1989			2:15.04
FAIN Katja	SLO	31 AUG 2001			2:16.07
SEEBOHM Emily	AUS	5 JUN 1992			2:17.39
SIMONOVA Vitalina	RUS	18 SEP 1992			2:18.43
GUTTMANN Elena	AUT	31 OCT 2001			2:21.86
BEKESI Eszter	HUN	19 JAN 2002			2:22.11
BARON Jordan	CLB	9 MAR 2003			2:40.61
BANAS Samantha	CLB	17 JUL 2005			2:46.00
CHEN Szu-An	TPE	20 OCT 2000			
JARJOUR Christina	LBN	4 MAR 2003			
SHERIDAN Mikkayla	AUS	20 JAN 1995			
SIQUEIRA ALMEIDA Nathalia	BRA	14 DEC 1996			
SONG Zixin	CHN	14 AUG 2004			
van BREUGEL Cassandra	AUS	28 MAR 1994			

Legend:	:				
WC	World Cup Record	WJ	World Junior Record	WR	World Record

Official Timekeeping by Omega











DOHA (QAT) 2019

November 7 - 9

Mixed 4 x 100m Medley Relay Relais 4x100 m quatre nages - mixte

Entry List by Event

As of TUE 5 NOV 2019

Event Number 34

	Record		Splits		NAT (Relay)	Location	Date
WR	3:38.56	52.32	1:56.47	2:46.39	USA - United States of America	Budapest (HUN)	26 JUL 2017
wc	3:43.79	53.43	1:51.74	2:50.02	CHN - People's Republic of China	Jinan (CHN)	10 AUG 2019
WJ	3:44.84	53.89	1:53.20	2:51.24	USA - United States of America	Budapest (HUN)	21 AUG 2019

Number of entries: 4

NAT	Entry Time
POL - Poland	3:47.72
SGP - Singapore	3:53.90
TPE - Chinese Taipei	3:58.30
LBN - Lebanon	4:18.29

Legend:

WC World Cup Record WJ World Junior Record WR World Record









